available at www.sciencedirect.com journal homepage: www.europeanurology.com





Platinum Priority – Collaborative Review – Benign Prostatic Obstruction Editorial by Hashim Hashim and Paul Abrams on pp. 1097–1098 of this issue

## A Systematic Review and Meta-analysis of Functional Outcomes and Complications Following Transurethral Procedures for Lower **Urinary Tract Symptoms Resulting from Benign Prostatic Obstruction: An Update**

Jean-Nicolas Cornu<sup>*a*,\*</sup>, Sascha Ahvai<sup>*b*</sup>, Alexander Bachmann<sup>*c*</sup>, Jean de la Rosette<sup>*d*</sup>, Peter Gilling<sup>e</sup>, Christian Gratzke<sup>f</sup>, Kevin McVary<sup>g</sup>, Giacomo Novara<sup>h</sup>, Henry Woo<sup>i</sup>, Stephan Madersbacher<sup>j</sup>

<sup>a</sup> Department of Urology, Tenon Hospital, University Paris 6, Assistance Publique-Hopitaux de Paris, Paris, France: <sup>b</sup> Klinik und Poliklinik für Urologie. Universitätsklinikum Hamburg-Eppendorf, Hamburg, Germany: <sup>c</sup> Department of Urology, University Hospital Basel, Basel, Switzerland: <sup>d</sup> Department of Urology, AMC University Hospital, Amsterdam, The Netherlands; <sup>e</sup>Department of Urology, Tauranga Hospital, Tauranga, New Zealand; <sup>f</sup>Department of Urology, Urologische Klinik und Poliklinik, Klinikum der Universität München-Großhadern, Munich, Germany; <sup>g</sup> Department of Urology, Southern Illinois University School of Medicine, Springfield, IL, USA; h Department of Surgery, Oncology, and Gastroenterology-Urology Clinic, University of Padua, Padua, Italy; <sup>1</sup>Department of Urology, Sydney Adventist Hospital Clinical School, University of Sydney, Sydney, Australia; <sup>1</sup>Department of Urology and Andrology, Kaiser-Franz-Josef Spital, Vienna, Austria

### Article info

Article history: Accepted June 12, 2014

Keywords: Benign prostatic obstruction Meta-analysis Transurethral procedures Laser Prostate

### Abstract

*Context:* A number of transurethral ablative techniques based on the use of innovative medical devices have been introduced in the recent past for the surgical treatment of benign prostatic obstruction (BPO).

Objective: To conduct a systematic review of the literature and a meta-analysis of available randomized controlled trials (RCTs), and to evaluate the efficacy and safety of transurethral ablative procedures for BPO.

Evidence acquisition: A systematic literature search was performed for all RCTs comparing any transurethral surgical technique for BPO to another between 1992 and 2013. Efficacy was evaluated after a minimum follow-up of 1 yr based on International Prostate Symptom Score, maximum flow rate, and postvoid residual volume. Efficacy at midterm follow-up, prostate volume, perioperative data, and short-term and long-term complications were also assessed. Data were analyzed using RevMan software.

Evidence synthesis: A total of 69 RCTs (8517 enrolled patients) were included. No significant difference was found in terms of short-term efficacy between bipolar transurethral resection of the prostate (B-TURP) and monopolar transurethral resection of the prostate (M-TURP). However, B-TURP was associated with a lower rate of perioperative complications. Better short-term efficacy outcomes, fewer immediate complications, and a shorter hospital stay were found after holmium laser enucleation of the prostate (HoLEP) compared with M-TURP. Compared with M-TURP, GreenLight photoselective vaporization of the prostate (PVP) was associated with a shorter hospital stay and fewer complications but no different short-term efficacy outcomes.

\* Corresponding author. Department of Urology, Tenon Hospital, 4 rue de la Chine, Paris 75020, France. Tel. +33 612461344; Fax: +33 156017306. E-mail address: jeannicolas.cornu@gmail.com (J.-N. Cornu).



**Conclusions:** This meta-analysis shows that HoLEP is associated with more favorable outcomes than M-TURP in published RCTs. B-TURP and PVP have resulted in better perioperative outcomes without significant differences regarding efficacy parameters after short-term follow-up compared with M-TURP. Further studies are needed to provide long-term comparative data and head-to head comparisons of emerging techniques. **Patient summary:** Bipolar transurethral resection of the prostate, photovaporization of the prostate, and holmium laser enucleation of the prostate have shown efficacy outcomes comparable with conventional techniques yet reduce the complication rate. The respective role of these new options in the surgical armamentarium needs to be refined to propose tailored surgical treatment for benign prostatic obstruction relief.

1. Introduction

Lower urinary tract symptoms (LUTS) are a common complaint in older men [1]. Surgical intervention is the standard treatment for patients with bothersome LUTS due to benign prostatic obstruction (BPO) unwilling to try medical therapies, in cases where medical therapies were not effective, and in cases of complicated LUTS [1]. In the past 2 decades, a wide range of innovative transurethral procedures have challenged the supremacy of the two standard surgical options (monopolar transurethral resection of the prostate [M-TURP] and open prostatectomy [OP]) [2]. These alternative transurethral procedures embrace all laser therapies, encompassing the various types of lasers and modalities of prostatic tissue ablation (enucleation, vaporization, and resection) and bipolar devices permitting bipolar TURP (B-TURP) or bipolar enucleation.

A number of systematic reviews have summarized the growing evidence supporting the use of these new techniques [2–6]. In this rapidly moving field, our objective was to conduct an updated systematic review and metaanalysis gathering all the level of evidence (LE) 1 information available in the literature about transurethral procedures for surgical management of LUTS/BPO, by focusing on commercially available and emerging techniques.

### 2. Evidence acquisition

### 2.1. Literature search and inclusion of studies

A systematic review was conducted, based on a literature search through the PubMed/Medline, Embase, Scopus, and ISI Web of Knowledge. Three authors participated in the process of literature search and data acquisition process (J.N.C., G.N., and S.M.). The literature search aimed at identifying all the papers reporting the results of randomized controlled trials (RCTs) in full-length articles published in English, German, Dutch, Italian, or French between 1992 (date of the first publications relative to laser prostatectomy) and September 2013. The following keywords were used in the databases just cited: (randomized OR randomised) AND prostate (in title or abstract fields) AND (Transurethral resection OR TURP OR monopolar OR Bipolar OR Gyrus OR TURis OR Vista CTR OR TUVis OR plasmakinetic OR PkEP OR vaporization or vaporisation OR electrovaporization OR electrovaporisation OR TUVP OR vaporesection OR TUVRP OR ablation OR enucleation OR laser OR Nd:YAG OR VLAP OR CLAP OR photovaporisation OR photovaporization OR PVP OR KTP OR LBO Holmium OR HoLEP OR HoLRP OR HoLAP OR thulium OR TmLRP OR diode [in text]). The search was completed by a PubMed/Medline search for the Prostatic hyperplasia/Surgery Medical Subject Heading term, limited to the "randomized controlled trials" category. The reference lists of all systematic reviews in the field were also screened for additional references. After the removal of duplicates and the exclusion of conference abstracts, a first selection was made based on the title and abstract of the papers. Only the RCTs comparing two ablative transurethral techniques were considered, thus excluding studies about transurethral needle ablation, transurethral microwave therapy, transurethral ethanol ablation of the prostate, water-induced thermotherapy, high-intensity focused ultrasound, intraprostatic injections, as well as hybrid/combination procedures. We included studies reporting main functional outcomes (International Prostate Symptom Score [IPSS] or maximum flow rate [Q<sub>max</sub>]) or postoperative complications. Based on expert agreement, a number of transurethral procedures were excluded from the present report because they were no longer used in clinical practice and/or linked to all references well studied in previous systematic reviews [2,4] without new data available in the literature: visual laser ablation of the prostate, contact laser ablation/vaporization of the prostate, holmium laser resection of the prostate, and holmium laser ablation of the prostate.

Once selected, the full text of the articles were studied to gather information about study design, inclusion criteria, baseline patient characteristics, operative parameters, immediate, short-term ( $\leq$ 12 mo), and long-term complications, as well as short-term (12 mo) and medium- to long-term functional outcomes (defined as  $\geq$ 24 mo). Functional data earlier than 12 mo were not considered, in accordance with current standard guidelines for the evaluation of BPO surgery [1]. Quality of the studies was assessed by the Jadad score [7].

### 2.2. Statistical analysis

A meta-analysis was considered for each outcome including perioperative data, efficacy, or complications for every head-to-head comparison. For an optimal consistency of the results, subgroups meta-analyses were conducted within each category of devices. Meta-analysis was conducted using RevMan software v.5.1 (Cochrane Collaboration, Oxford, UK). Specifically, statistical heterogeneity was tested using the chi-square test. A value of p < 0.10 was

used to indicate heterogeneity. In the case of a lack of heterogeneity, fixed-effects model was used for the metaanalyses. The results were expressed as weighted mean difference with 95% confidence interval (CI) for continuous outcomes and as an odds ratio (OR) with a 95% CI for dichotomous variables. Evaluation of potential publication bias was done by funnel plots analysis for each outcome. Meta-analysis of continuous variables was possible only for studies reporting them as means and standard deviations.

### 3. Evidence synthesis

The initial search yielded 1719 records. After removal of duplicates, 1161 articles were considered and reviewed based on title and abstract. At the end of the process, 170 papers were reviewed in full text and 69 RCTs were finally included [8–76]. Figure 1 shows the flow diagram. Table 1 summarizes the data about study design, Jadad score, and inclusion criteria for all studies. Analysis of funnels plots showed no significant evidence of publication bias on the outcome studied. Overall the quality of studies was low, with a lot of missing data, primary hypothesis often not specified, and showing some caveats in the methodology. Supplemental Table 1 includes the baseline data for each study considered including number of patients in each arm, age, IPSS, Q<sub>max</sub>, postvoid residual volume (PVR), prostate size, quality of life (QoL), and sexual function data, if available.

### 3.1. Bipolar devices for transurethral surgery

To date, five types of bipolar resection devices have been developed and marketed: the plasmakinetic (PK) system (Gyrus-PK), the Vista Coblation/CTR (controlled tissue resection) system (ACMI) (withdrawn), the transurethral resection in saline (TURis) system (Olympus), the Karl Storz bipolar device, and the Richard Wolf bipolar device. The devices differ in the way in which bipolar current flow is delivered to achieve cut, coagulation, and vaporization of the prostatic tissue.

Forty independent RCTs evaluating bipolar devices were identified in our systematic review (Table 1). Bipolar techniques were mostly compared with M-TURP (n = 33) but also with holmium laser enucleation of the prostate (HoLEP) (n = 2) and emerging alternative devices (n = 7). Bipolar technologies were separated for the analysis into three modalities: bipolar resection (B-TURP), bipolar vapor resection (bipolar transurethral vaporization of the prostate [B-TUVP]), and bipolar enucleation (plasmakinetic enucleation of the prostate [PKEP]).

### 3.2. Bipolar resection techniques

3.2.1. Bipolar transurethral resection of the prostate versus monopolar transurethral resection of the prostate Only four devices have been evaluated through published RCTs: ACMI Vista CTR (two studies) [9,10], Gyrus-PK

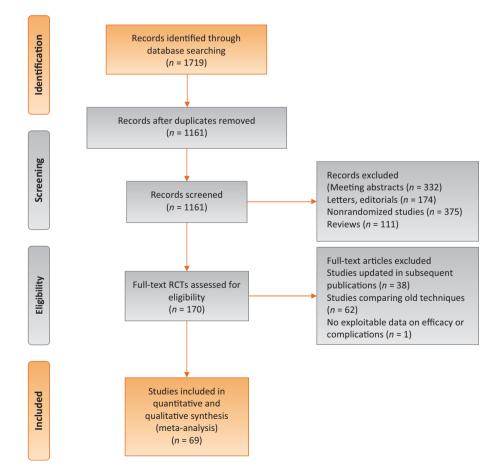


Fig. 1 – Preferred Reporting Items for Systematic Reviews and Meta-analysis flowchart. RCT = randomized controlled trial.

### Table 1 – Characteristics and design of the studies

Study				Stud	y design	Inclusion criteria						Jadad		
	Study arms	Techn	iques	1	Hypothesis	Main outcome criterion	Follow-up, mo	Prostate size, ml	Anticoagulation	Age, yr	Minimal IPSS	Maximal Q <sub>max</sub>	Urinary retention at baseline	score
Geavlete et al. [8]	2	Bipolar enucleation	VS		Unclear	Unclear	12	>80	N/A	N/A	19	10	N/A	2
Méndez-Probst et al. [9]	2	B-TURP (Vista CTR)	VS	M-TURP	IPSS difference	IPSS	6	N/A	Excluded	N/A	12	12	Included	1
Singh et al. [10]	2	B-TURP (Vista CTR)	VS	M-TURP	Tolerance	Unclear	3	N/A	N/A	>50	7	12	Included	2
lori et al. [20]	2	B-TURP (Gyrus PK)	VS	M-TURP	Efficacy	IPSS: urodynamics	12	N/A	N/A	N/A	N/A	N/A	N/A	2
Erturhan et al. [19]	2	B-TURP (Gyrus PK)	VS	M-TURP	Efficacy	Unclear	12	N/A	N/A	N/A	18	N/A	Included	1
Chen et al. [23]	2	B-TURP (Gyrus PK)	VS	Holep	Efficacy	Operation time	24	N/A	Excluded	N/A	N/A	N/A	N/A	2
Seckiner I et al. [17]	2	B-TURP (Gyrus PK)	VS	M-TURP	Efficacy	Unclear	12	30-70	N/A	>50	8	15	Included	1
ang et al. [22]	2	B-TURP (Gyrus PK)	VS	ThuLEP	Efficacy and safety	Unclear	18	30-100	N/A	<85	N/A	15	N/A	2
Giulianelli et al. [24]	2	B-TURP (Gyrus PK)	VS	M-TURP	Unclear	Unclear	36	N/A	N/A	N/A	N/A	N/A	N/A	3
ang et al. [14]	2 2	B-TURP (Gyrus PK)	VS	M-TURP	Efficacy Unclear	Unclear	3 12	N/A	N/A	N/A	N/A	N/A	N/A	1
Singhania et al. [18]	2	B-TURP (Gyrus PK) B-TURP (Gyrus PK)	VS	M-TURP M-TURP		Unclear Unclear	12	N/A 35-70	N/A	N/A >45	N/A 18	N/A 10	N/A Included	-
Patankar et al. [12]	2	B-TURP (Gyrus PK)	VS		Efficacy-safety Unclear	Unclear	12	>60	N/A		18	10	N/A	3
3hansali et al. [16] Nuhoglu et al. [21]	2	B-TURP (Gyrus PK)	VS VS	M-TURP M-TURP	Efficacy-safety	Unclear	12	N/A	N/A N/A	N/A N/A	15	12	N/A N/A	1
	2	B-TURP (Gyrus PK)		M-TURP	Hemostasis		12	30–80	N/A N/A	N/A	15	10	N/A N/A	1
luang et al. [11]			VS			Blood loss and coagulation depth								-
im et al. [15]	2	B-TURP (Gyrus PK)	VS		Efficacy	Unclear	6	N/A	N/A	N/A	N/A	N/A	N/A	NA
(ie et al. [26]	2	B-TURP (Gyrus PK)	VS	M-TURP	Unclear	Unclear	60	>20	N/A	>45	12	15	N/A	2
Kong et al. [13]	2	B-TURP (Gyrus PK)	VS	M-TURP	Unclear	Unclear	1	N/A	N/A	N/A	N/A	N/A	Included	1
Autorino et al. [25]	2	B-TURP (Gyrus PK)	VS	M-TURP	Efficacy B-TURP superior	Time of catheterization	48	>30	Excluded	>50	18	15	Included	3
/amoulakis et al. [27] *	2	B-TURP (Karl Storz AUTOCON II 400ESU)	VS	M-TURP	B-TURP reduces decline of sodium levels	Sodium level change after surgery	36	N/A	Unclear	N/A	N/A	15	Included	2
agerström et al. [31]	2	B-TURP (Olympus TURis Surgmaster)	VS	M-TURP	Fluid absorption	Unclear	18	30-100	Included	N/A	N/A	N/A	Included	1
agerstrom et al. [28]	2	B-TURP (Olympus TURis Surgmaster)	VS	M-TURP	Safety	Blood loss	1	30-100	N/A	N/A	N/A	N/A	Included	1
lo et al. [30]	2	B-TURP (Olympus TURis Surgmaster)	VS	M-TURP	Efficacy	Unclear	12	N/A	N/A	>50	19	15	Included	1
Aichielsen et al. [76]	2	B-TURP (Olympus TURis Surgmaster)	VS	M-TURP	Complications	Perioperative data	1	N/A	N/A	N/A	13	15	N/A	2
Chen et al. [33]	2	B-TURP (Olympus TURis Surgmaster)	VS	M-TURP	Efficacy	Unclear	24	>50	N/A	>55	18	15	N/A	2
Geavlete et al. [32]	3	B-TURP (Olympus TURis Surgmaster)	VS	M-TURP vs B-TUVP (Olympus)	Efficacy	Unclear	18	30–80	N/A	N/A	19	10	N/A	1
kman et al. [29]	2	B-TURP (Olympus TURis Surgmaster)	VS	M-TURP	Erectile function	IIEF	12	N/A	N/A	N/A	N/A	N/A	N/A	1
Geavlete et al. [36]		B-TUVP (Olympus mushroom electrode)	VS	M-TURP	Unclear	Unclear	6	30-80	N/A	N/A	19	10	N/A	1
'ip et al. [34]	2	B-TUVP (Olympus mushroom electrode)	VS	B-TURP (Olympus TURis Surgmaster)	Catheter time	Catheter time	1	N/A	N/A	>50	18	15	Included	3
Chang et al. [35]	2	B-TUVP (Olympus mushroom electrode)	VS	M-TURP	Unclear	Unclear	6	25-125	N/A	N/A	N/A	10	N/A	2
Nuhoglu et al. [21]	2	B-TUVP (Olympus mushroom electrode)	VS	M-TURP	Unclear	Unclear	12	N/A	Included	N/A	8	15	Included	2
Auslumanoglu et al. [38]	2	B-TUVP (PK Gyrus VRP hybrid technique)	VS	M-TURP	Unclear	Unclear	100	N/A	N/A	N/A	16	N/A	Included	1
lon et al. [39]		B-TUVP (PKVP Gyrus plasma V)	VS	M-TURP	Efficacy	Unclear	9	<80	N/A	N/A	N/A	N/A	N/A	1
Dunsmuir et al. [41]		B-TUVP (PKVP Gyrus)	VS	M-TURP	Unclear	Catheterization time	12	<80	Excluded	<80	N/A	N/A	Excluded	1
Fung et al. [40]	2	B-TUVP (PKVP Gyrus)	VS	M-TURP	Efficiency-safety	Unclear	3	N/A	Excluded	N/A	20	10	Included	2
Kaya et al. [42]	2	B-TUVP (PKVP Gyrus)	VS	M-TURP	Efficacy	IPSS Q <sub>max</sub>	36	<60	N/A	N/A	N/A	15	N/A	2
Xu et al. [43]	2	Dilep	VS	PKERP	Unclear	Unclear	12	N/A	N/A	>50	7	15	N/A	4

1069

### Table 1 (Continued)

Study				Stu	dy design					Inclusior	n criteria			Jadad
	Study arms		Techniques	:	Hypothesis	Main outcome criterion	Follow-up, mo	Prostate size, ml	Anticoagulation	Age, yr	Minimal IPSS	Maximal Q <sub>max</sub>	Urinary retention at baseline	score
Lusuardi et al. [44]	2	ELEP (ERASER)	VS	B-TURP (Gyrus PK)	Safety	Catherization time	6	N/A	Excluded	N/A	N/A	N/A	N/A	3
Salonia et al. [45]	2	HoLEP	VS	OP	Cost analysis	Costs	1	70-220	N/A	<75	N/A	15	N/A	1
Naspro et al. [53]	2	HoLEP	VS	OP	Efficacy	Unclear	24	>70	N/A	N/A	N/A	15	N/A	2
Fayad et al. [47]	2	HoLEP	VS	B-TURP (Olympus TURis Surgmaster)	Efficacy	Unclear	6	>20	Excluded	N/A	8	15	Included	2
Eltabey et al. [51]	2	HoLEP	VS	M-TURP	Unclear	IPSS Q <sub>max</sub> PVR	12	30-100	N/A	N/A	12	15	N/A	2
Mavuduru et al. [46]	2	HoLEP	VS	M-TURP	Efficacy	Unclear	3	N/A	N/A	N/A	N/A	N/A	Included	2
Kuntz et al. [55]	2	HoLEP	VS	OP	Efficacy	Unclear	60	>100	N/A	N/A	8	12	Included	3
Ahyai et al. [54]	2	HoLEP	VS	M-TURP	Efficacy	Unclear	36	<100	N/A	N/A	12	12	Included	3
Neill et al. [50]	2	HoLEP	VS	PKEP	Efficacy	Catheterization time	12	20-200	N/A	N/A	12	15	Included	1
Briganti et al. [52] *	2	HoLEP	VS	M-TURP	Sexual function	IIEF	24	<100	N/A	<75	N/A	15	Excluded	1
Elmansy et al. [49]	2	HoLEP	VS	PVP-120W	Unclear	Unclear	12	>60	Included	N/A	9	15	N/A	1
Montorsi et al. [48] *	2	Holep	VS	M-TURP	Efficacy + sexual symptoms		12	<100	N/A	<75	N/A	15	Excluded	1
Gilling et al. [56]	2	Holep	VS	M-TURP	10% difference in hospital stay and catheterization time	Hospital stay/ Catheterization time/Transfusion rate	92	40-200	N/A	N/A	8	15	Excluded	1
Zhu et al. [58]	2	РКЕР	VS	B-TURP (Gyrus PK)	Time of catheterization is inferior for PKEP	Time of catheterization	60	70-200	N/A	50–70	20	10	N/A	5
Zhao et al. [57]	2	PKEP	VS	M-TURP	Unclear	Unclear	36	>20	N/A	>45	12	15	Included	3
Ou et al. [60]	2	PKEP	VS	OP	Unclear	IPSS and Q <sub>max</sub>	12	>80	Excluded	N/A	N/A	N/A	Included	2
Rao et al. [59]	2	PKEP	VS	OP	Unclear	Unclear	12	>80	N/A	>50	N/A	15	N/A	2
Lukacs et al. [62] *	2	PVP-120W	VS	M-TURP	Noninferiority on IPSS; superiority on hospital stay	IPSS 12 mo, hospital stay	12	<80	Excluded	N/A	12	12	Excluded	3
Pereira-Correia et al. [63]	2	PVP-120W	VS	M-TURP (mannitol)	Unclear	Unclear	24	<60	N/A	N/A	N/A	N/A	Excluded	2
Kumar et al. [61]	3	PVP-120W	vs	B-TURP (Gyrus PK) vs M-TURP	Unclear	Multiple	12	[20-80]	Excluded	>50	7	15	Excluded	2
Xue et al. [66]	2	PVP-120W	VS	M-TURP	Unclear	Unclear	36	<100	N/A	N/A	15	15	Excluded	N/A
Al-Ansari et al. [65]	2	PVP-120W	VS	M-TURP	Efficacy	Unclear	36	<100	Excluded	N/A	16	15	Included	3
Capitan et al. [64]	2	PVP-120W	VS	M-TURP	Superiority on IPSS	IPSS	24	<80	Included	N/A	15	15	Included	3
Alivizatos et al. [68]	2	PVP-80W	VS	OP	Efficacy	IPSS, Q <sub>max</sub>	12	>80	N/A	>50	12	2	Excluded	1
Mohanty et al. [69]	2	PVP-80W	VS	M-TURP	Efficacy	Unclear	12	20-80	N/A	>50	7	15	Excluded	4
Horasanli et al. [67]	2	PVP-80W	VS	M-TURP	Postoperative data	Unclear	6	[70-100]	N/A	N/A	7	15	Excluded	1
Bouchier-Hayes et al. [70]	2	PVP-80W	VS	M-TURP	Efficacy- equivalence	Objective and subjective criteria	12	N/A	Excluded	>50	12	15	Included	3
Zhang et al. [35]	2	TmLEP	VS	HoLEP	Unclear	Unclear	18	0-80	N/A	<85	N/A	15	N/A	3
Peng et al. [72]	2	TmLRP	VS	B-TURP (Olympus)	Unclear	Unclear	3	N/A	N/A	N/A	N/A	N/A	N/A	4
Xia et al. [73]	2	TmLRP	VS	M-TURP	Efficacy	IPSS	12	<100	N/A	<85	N/A	15	Excluded	2
Yan et al. [74]	2	TmLRP	VS	M-TURP (mannitol)	Unclear	PiCCO monitoring system	3	N/A	OK	N/A	N/A	N/A	N/A	2
Gupta et al. [75]	3	TUVRP	VS	M-TURP vs HoLEP	Efficacy	Unclear	12	>40	N/A	N/A	N/A	N/A	Included	2

**B-TURP** = Bipolar transurethral resection of the prostate; B-TUVP = bipolar transurethral vaporization of the prostate; DiLEP = diode laser enucleation; HoLEP = holmium laser enucleation of the prostate; IIEF = International Index of Erectile Function; IPSS = International Prostate Symptom Score; N/A = not available; M-TURP = monopolar transurethral resection of the prostate; OP = Open prostatectomy; PiCCO = transpulmonary thermodilution hemodynamic monitoring; PKEP = plasmakinetic enucleation of the prostate; TmLRP = thulium laser enucleation of the prostate; TmLRP = thulium laser resection of the prostate; TUVRP = transurethral vapor resection of the prostate.

\* Multicenter study.

1070

(16 studies) [11–26], Olympus TURis (seven studies) [28–33,76], and Karl Storz AUTOCON device (one study) [27]. For clarity and completeness, we decided to conduct the analyses comparing B-TURP with M-TURP in two ways. The first is a global analysis of B-TURP (all devices) against M-TURP, and the second is a separate analysis of published data for each bipolar resection modality/manufacturer.

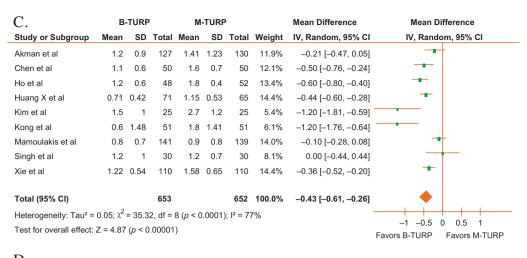
# 3.3. Global analysis of bipolar transurethral resection of the prostate versus monopolar transurethral resection of the prostate

Only four studies included results over long-term follow-up [24–27]. The vast majority of the papers were limited to a 12-mo follow-up, with significant dropout rates.

А.	B-TURP	(all moda	alities)	N	1-TURP	•		Mean Difference	Mean Difference
Study or Subgroup	Mean	SD	Total	Mean	SD	Total	Weight	IV, Random, 95% C	I IV, Random, 95% CI
Xie et al	36	19	120	57	24	120	6.6%-	-21.00 [-26.48, -15.52]	<b>-</b> -
Erturhan et al	49.99	12.35	53	57.88	18.95	51	6.3%	-7.89 [-14.06, -1.72]	
Chen et al	55.03	16.3	110	60.01	20.1	110	6.8%	-4.98 [-9.82, -0.14	]
Seckiner et al	54	21	127	58.7	16.8	130	6.8%	-4.70 [-9.36, -0.04]	
Singh et al	62	23	95	66	23	90	6.1%	-4.00 [-10.63, 2.63]	I
Kim et al	54	13.6	25	57	15.4	25	5.6%	-3.00 [-11.05, 5.05]	I
Patankar et al	59	19	50	60	18	50	5.9%	–1.00 [–8.25, 6.25]	
Kumar et al	58	14.6	80	59	18	80	6.7%	-1.00 [-6.08, 4.08]	I
Fagerström et al	52.9	12.8	24	52.9	16.3	24	5.5%	0.00 [-8.29, 8.29]	
Giulianelli et al	46.03	16.72	57	45.73	15.29	60	6.4%	0.30 [–5.51, 6.11]	
Michielsen et al	59	18	48	58	16	52	6.1%	1.00 [-5.70, 7.70]	I
Mamoulakis et al	52	21.17	141	50.8	18.8	139	6.8%	1.20 [-3.49, 5.89]	I
Akman et al	39.8	17.8	30	36.9	14.6	30	5.5%	2.90 [-5.34, 11.14]	I
Huang X et al	55	9.7	27	52	13.2	30	6.4%	3.00 [-2.97, 8.97]	I +
Nuhoglu et al	75.77	22.63	71	71.22	19.85	65	5.9%	4.55 [-2.59, 11.69]	I +
Ho et al	56	25	118	44	20	120	6.5%	12.00 [6.24, 17.76]	I ——
Total (95% CI)			1176			1176	100.0%	–1.51 [–5.15, 2.12]	ı 🔶
Heterogeneity: Tau <sup>2</sup> =	44.63; χ <sup>2</sup> =	= 86.48, dt	f = 15 (p	< 0.00	001); l²	= 83%			
Test for overall effect:	Z = 0.82 (µ	o = 0.41)							-20 -10 0 10 2
									Favors B-TURP Favors M-TU

В.	B-TUF	RP	M-TUF	RP		Odds Ratio	Odds Ratio
Study or Subgroup	Events	Total	Events	Total	Weight	M-H, Fixed, 95% Cl	M-H, Fixed, 95% CI
Akman et al	3	127	8	130	12.1%	0.37 [0.10, 1.42]	
Autorino et al	1	35	0	35	0.8%	3.09 [0.12, 78.41]	
Chen et al	1	50	3	50	4.6%	0.32 [0.03, 3.18]	
Erturhan et al	1	120	7	120	10.9%	0.14 [0.02, 1.12]	
Fagerström et al	4	95	10	90	15.4%	0.35 [0.11, 1.16]	
Geavlete et al	3	170	11	170	16.9%	0.26 [0.07, 0.95]	
Giulianelli et al	0	80	3	80	5.4%	0.14 [0.01, 2.71]	
Ho et al	1	48	1	52	1.5%	1.09 [0.07, 17.84]	
lori et al	0	27	0	26		Not estimable	
Kong et al	0	51	2	51	3.9%	0.19 [0.01, 4.11]	
Kumar et al	1	57	7	60	10.5%	0.14 [0.02, 1.14]	
Mamoulakis et al	9	141	4	139	5.9%	2.30 [0.69, 7.66]	
Mendez-Probst et al	0	22	0	21		Not estimable	
Michielsen et al	4	118	1	120	1.5%	4.18 [0.46, 37.92]	
Nuhoglu et al	1	27	2	30	2.9%	0.54 [0.05, 6.30]	
Patankar et al	0	53	1	51	2.4%	0.31 [0.01, 7.90]	
Singhania et al	0	30	0	30		Not estimable	
Xie et al	0	110	2	110	3.9%	0.20 [0.01, 4.14]	
Yang et al	1	58	1	59	1.5%	1.02 [0.06, 16.66]	
Total (95% CI)		1419		1424	100.0%	0.49 [0.32, 0.74]	•
Total events	30		63				
Heterogeneity: $\chi^2 = 17$ .	64, df = 15 (	p = 0.28	); l² = 15%	,			
Test for overall effect: Z	z = 3.32 (p =	0.0009)					0.01 0.1 1 10 100
							Favors B-TURP Favors M-TURP

Fig. 2 – Meta-analysis of efficacy and complications in studies comparing any bipolar device with monopolar transurethral resection of the prostate. (A–L) Perioperative data and complications: (A) interventional duration, min); (B) transfusion rate; (C) hemoglobin loss; (D) sodium decrease; (E) urinary tract infections; (F) immediate acute urinary retention; (G) clot retention; (H) catheterization time; (I) recatheterization; (J) immediate reoperation rate; (K) transurethral resection syndrome; (L) length of stay. (M–Q) Efficacy at 12 mo: (M) International Prostate Symptom Score (IPSS) at 12 mo; (N) maximum flow rate ( $Q_{max}$ ) at 12 mo; (O) quality of life at 12 mo; (P) prostate volume at 12 mo; (Q) postvoid residual (PVR) at 12 mo. (R–T) Complications at 12 mo: (R) strictures at 12 mo; (S) incontinence rate at 12 mo; (T) reoperation at 12 mo. (U–W) Long-term efficacy: (U) long-term IPSS; (V) long-term  $Q_{max}$ ; (W) long-term PVR. (X–Z) Long-term complications: (X) strictures; (Y) bladder neck contracture; (Z) reoperation rate. B-TURP = bipolar transurethral resection of the prostate; CI = confidence interval; M-TURP = monopolar transurethral resection of the prostate; SD = standard deviation.



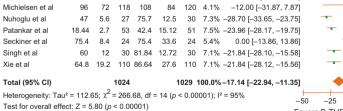
D.	В-	TURP		M	TURP	•		Mean Difference	Mean Difference
Study or Subgroup	Mean	SD	Total	Mean	SD	Total	Weight	IV, Random, 95% CI	IV, Random, 95% Cl
Akman et al	1.3	3.8	143	2.82	5.8	143	10.9%	–1.52 [–2.66, –0.38]	
Autorino et al	0.6	0	35	0.9	0	35		Not estimable	
Chen et al	3.4	1.4	50	6.3	2.9	50	11.2%	–2.90 [–3.79, –2.01]	
Ho et al	3.2	0.5	48	10.7	1.8	52	11.5%	-7.50 [-8.01, -6.99]	F
Huang X et al	2.02	0.53	71	4.57	0.71	65	11.6%	–2.55 [–2.76, –2.34]	
Kim et al	1.1	2.5	25	4.2	3.1	25	10.4%	-3.10 [-4.66, -1.54]	<b>_</b> _
Kong et al	1.03	2.36	51	5.01	1.77	51	11.3%	-3.98 [-4.79, -3.17]	-
Mamoulakis et al	0.8	3.2	146	2.5	5.3	149	11.1%	-1.70 [-2.70, -0.70]	
Michielsen et al	1.47	0	118	2.23	0	120		Not estimable	
Singh et al	1.2	2.7	30	4.6	3	30	10.6%	-3.40 [-4.84, -1.96]	
Singhania et al	1.3	0	30	4.12	0	30		Not estimable	
Xie et al	1.62	1.31	110	2.03	1.35	110	11.5%	-0.41 [-0.76, -0.06]	•
Total (95% CI)			857			860	100.0%	-3.01 [-4.56, -1.46]	
Heterogeneity: Tau <sup>2</sup> =	5.38; χ <sup>2</sup> :	= 524.	.50, df :	= 8 (p <	0.000	01); I² =	98%	-	-4 -2 0 2 4
Test for overall effect:	Z = 3.81	(p = 0	.0001)						Favors B-TURP Favors M-TURP

Favors B-TURP Favors M-TURP

E.	B-TUF	RP	M-TU	RP		Odds Ratio	Odds Ratio
Study or Subgroup	Events	Total	Events	Total	Weight	M-H, Fixed, 95% C	M-H, Fixed, 95% CI
Chen et al	0	50	0	50		Not estimable	
Geavlete et al	5	170	6	170	17.2%	0.83 [0.25, 2.77]	
Giulianelli et al	2	80	0	80	1.4%	5.13 [0.24, 108.51]	
Ho et al	2	48	2	52	5.4%	1.09 [0.15, 8.04]	<b>_</b>
lori et al	1	27	0	26	1.4%	3.00 [0.12, 77.03]	
Kim et al	1	25	1	25	2.8%	1.00 [0.06, 16.93]	
Kumar et al	6	57	5	60	12.9%	1.29 [0.37, 4.50]	
Mamoulakis et al	1	141	2	139	5.9%	0.49 [0.04, 5.46]	
Mendez-Probst et al	1	22	0	21	1.4%	3.00 [0.12, 77.83]	
Patankar et al	6	53	7	51	18.7%	0.80 [0.25, 2.57]	
Singh et al	3	30	4	30	10.7%	0.72 [0.15, 3.54]	
Singhania et al	0	30	0	30		Not estimable	
Xie et al	8	110	8	110	22.0%	1.00 [0.36, 2.77]	
Total (95% CI)		843		844	100.0%	1.03 [0.64, 1.66]	•
Total events	36		35				
Heterogeneity: $\chi^2 = 2.8$	9, df = 10	(p = 0.	98); I² = 0	1%			0.01 0.1 1 10 100
Test for overall effect: Z	z = 0.13 (j	o = 0.90	))				Favors B-TURP Favors M-TURP

Fig. 2. (Continued)

F.	B-TU	RP	M-TU	RP		Odds Ratio	Odds Ratio
Study or Subgroup	Events	Total	Events	Total	Weight	M-H, Fixed, 95% CI	M-H, Fixed, 95% CI
Autorino et al	0	35	0	35		Not estimable	
Chen et al	0	50	2	50	3.7%	0.19 [0.01, 4.10]	
Erturhan et al	2	120	5	120	7.3%	0.39 [0.07, 2.05]	
Fagerström et al	8	95	10	90	13.9%	0.74 [0.28, 1.96]	
Geavlete et al	10	170	12	170	16.7%	0.82 [0.35, 1.96]	— <b>—</b>
Giulianelli et al	0	80	9	80	13.9%	0.05 [0.00, 0.82]	<b>←</b>
Ho et al	5	48	4	52	5.1%	1.40 [0.35, 5.53]	
lori et al	1	27	0	26	0.7%	3.00 [0.12, 77.03]	
Kumar et al	3	57	4	60	5.4%	0.78 [0.17, 3.64]	
Mamoulakis et al	5	141	8	139	11.5%	0.60 [0.19, 1.89]	
Mendez-Probst et al	3	22	1	21	1.3%	3.16 [0.30, 33.07]	
Michielsen et al	3	118	5	120	7.1%	0.60 [0.14, 2.57]	
Nuhoglu et al	1	27	0	30	0.7%	3.45 [0.13, 88.40]	
Singhania et al	0	30	0	30		Not estimable	
Xie et al	0	110	2	110	3.7%	0.20 [0.01, 4.14]	
Yang et al	6	58	7	59		0.86 [0.27, 2.72]	<b>_</b>
Total (95% CI)		1188		1192	100.0%	0.68 [0.47, 0.98]	•
Total events	47		69				•
Heterogeneity: $\chi^2 = 10$		12 (n -		- 0%			+ + + + +
Test for overall effect:				- 0 /0			0.01 0.1 1 10 100
	2 2.04	φ 0.0					Favors B-TURP Favors M-TURF
G.	B-TUP	RP	M-TUR	P		Odds Ratio	Odds Ratio
Study or Subgroup	Events	Total	Events	Total	Weight	M-H, Fixed, 95% CI	M-H, Fixed, 95% CI
Akman et al	1	127	2	130	2.6%	0.51 [0.05, 5.67]	· · · · · · · · · · · · · · · · · · ·
Autorino et al	2	35	4	35	5.1%	0.47 [0.08, 2.75]	
Erturhan et al	2	120	17	120	22.5%	0.10 [0.02, 0.46]	<b>_</b>
Geavlete et al	2	170	7	170	9.3%	0.28 [0.06, 1.35]	
Giulianelli et al	1	80	4	80	5.3%	0.24 [0.03, 2.20]	
Ho et al	3	48	2	52	2.4%	1.67 [0.27, 10.43]	
lori et al	1	27	5	26	6.6%	0.16 [0.02, 1.49]	
Kumar et al	2	57	6	60	7.6%	0.33 [0.06, 1.69]	
Mamoulakis et al	9	141	7	139	8.9%	1.29 [0.47, 3.55]	
Michielsen et al	4	118	6	120	7.7%	0.67 [0.18, 2.43]	
Patankar et al	0	53	2	51	3.4%	0.19 [0.01, 3.95]	
Seckiner et al	0	24	0	24		Not estimable	
Singhania et al	0	30	0	30		Not estimable	
Xie et al	1	110	8	110	10.7%	0.12 [0.01, 0.95]	
Yang et al	9	58	7	59	7.9%	1.36 [0.47, 3.95]	
Total (95% CI)		1198		1206	100.0%	0.47 [0.31, 0.70]	•
Total events	37		77				
Heterogeneity: $\chi^2 = 1$	7.69, df =	12 (p =	0.13); l <sup>2</sup>	= 32%		+	
Test for overall effect:							01 0.1 1 10 100 avors B-TURP Favors M-TURP
и	B-TUI	RP	M-	TURP		Mean Differenc	
H. Study or Subgroup N	/lean S	D Tota	l Mean	SD	Total We	ight IV, Random, 95	5% CI IV, Random, 95% CI
Akman et al	57.6 2			30	130 7.0		
	97.6 2		39.25 1			5% –20.20 [–23.93, –1	
Erturhan et al	72 26			26.4		)% -36.00 [-42.68, -2	
Giulianelli et al		2 80		48		1% –24.00 [–34.84, –1	-
lori et al		2 00 4 27		40	26 7.7		
Kim et al	56 2			36			-
	Z	~ 20	00	50	20 4.4		0.001



37.2 15.03 51 57.7 17.31 51 7.1% -20.50 [-26.79, -14.21]

-1.49 [-4.01, 1.03]

-2.00 [-8.75, 4.75]

35.07 7.14 57 36.56 6.77 60 7.6%

72 28.8 141 74 28.8 139 7.0%

Kim et al Kong et al

Kumar et al

Mamoulakis et al

Ó Favors B-TURP Favors M-TURP

25 50

.

٠

Fig. 2. (Continued)

I.	All B-T	URP	M-TU	RP		Odds Ratio	Odds Ratio
Study or Subgroup	Events	Total	Events	Total	Weight	M-H, Random, 95% C	M-H, Random, 95% Cl
Chen et al	0	50	2	50	5.7%	0.19 [0.01, 4.10]	
Geavlete et al	10	170	12	170	19.1%	0.82 [0.35, 1.96]	
Giulianelli et al	1	80	15	80	9.8%	0.05 [0.01, 0.43]	
Ho et al	5	48	4	52	14.6%	1.40 [0.35, 5.53]	
Kong et al	1	51	4	51	8.9%	0.23 [0.03, 2.18]	
Mamoulakis et al	9	141	11	139	18.7%	0.79 [0.32, 1.98]	
Mendez-Probst et al	3	22	1	21	8.3%	3.16 [0.30, 33.07]	
Nuhoglu et al	1	27	0	30	5.2%	3.45 [0.13, 88.40]	
Singhania et al	0	30	0	30		Not estimable	
Xie et al	10	110	1	110	9.7%	10.90 [1.37, 86.68]	
Total (95% CI)		729		733	100.0%	0.86 [0.37, 1.99]	+
Total events	40		50				
Heterogeneity: Tau <sup>2</sup> =	0.76;	17.38,	df = 8 (p	= 0.03)	); I² = 54%		
Test for overall effect:	Z = 0.35 (p	o = 0.73	)				0.01 0.1 1 10 Favors B-TURP Favors M-1

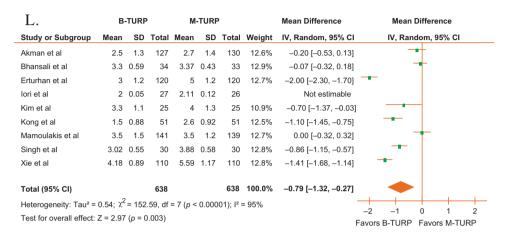
J.	B-TUP	RP	M-TU	RP		Odds Ratio	Odds Ratio
Study or Subgroup	Events	Total	Events	Total	Weight	M-H, Fixed, 95% C	M-H, Fixed, 95% Cl
Erturhan et al	0	120	5	120	22.0%	0.09 [0.00, 1.59]	<
Geavlete et al	2	170	6	170	23.8%	0.33 [0.06, 1.64]	
Mamoulakis et al	6	141	8	139	30.9%	0.73 [0.25, 2.15]	
Mendez-Probst et al	2	22	2	21	7.5%	0.95 [0.12, 7.44]	
Michielsen et al	0	118	2	120	9.9%	0.20 [0.01, 4.21]	• • • • • • • • • • • • • • • • • • •
Nuhoglu et al	0	27	0	30		Not estimable	
Singhania et al	0	30	0	30		Not estimable	
Xie et al	0	110	1	110	6.0%	0.33 [0.01, 8.20]	•
Total (95% CI)		738		740	100.0%	0.43 [0.21, 0.88]	•
Total events	10		24				
Heterogeneity: $\chi^2 = 3.0$	1, df = 5 (	(p = 0.7	0); I <sup>2</sup> = 09	%			
Test for overall effect: 2	z = 2.31 (j	0.02	2)				0.01 0.1 1 10 10 Favors B-TURP Favors M-TURP

К.	B-TUP	RP	M-TU	RP		Odds Ratio	Odds Ratio
Study or Subgroup	Events	Total	Events	Total	Weight	M-H, Fixed, 95% C	M-H, Fixed, 95% CI
Akman et al	0	127	2	130	10.2%	0.20 [0.01, 4.24]	
Autorino et al	0	35	0	35		Not estimable	
Erturhan et al	0	120	2	120	10.3%	0.20 [0.01, 4.14]	
Geavlete et al	0	170	3	170	14.4%	0.14 [0.01, 2.74]	
Giulianelli et al	0	80	2	80	10.3%	0.20 [0.01, 4.13]	
Ho et al	0	48	2	52	9.8%	0.21 [0.01, 4.45]	
lori et al	0	27	0	26		Not estimable	
Kim et al	0	25	0	25		Not estimable	
Kong et al	0	51	0	51		Not estimable	
Kumar et al	0	57	1	60	6.0%	0.34 [0.01, 8.64]	
Mamoulakis et al	0	141	1	139	6.2%	0.33 [0.01, 8.08]	
Mendez-Probst et al	0	22	0	21		Not estimable	
Michielsen et al	0	118	1	120	6.1%	0.34 [0.01, 8.34]	
Nuhoglu et al	0	27	0	30		Not estimable	
Patankar et al	0	53	2	51	10.4%	0.19 [0.01, 3.95]	
Singh et al	0	30	0	30		Not estimable	
Singhania et al	0	30	0	30		Not estimable	
Xie et al	0	110	2	110	10.3%	0.20 [0.01, 4.14]	
Yang et al	0	58	1	59	6.1%	0.33 [0.01, 8.35]	
Total (95% CI)		1329		1339	100.0%	0.22 [0.09, 0.56]	•
Total events	0		19				
Heterogeneity: $\chi^2 = 0.3$	38, df = 10	) (p = 1	.00); I² =	0%			
Test for overall effect: 2	Z = 3.17 (	o = 0.00	02)				0.01 0.1 1 10 100 Favors B-TURP Favors M-TURP

Fig. 2. (Continued)

### 3.3.1. Perioperative data and immediate complications

Perioperative data and immediate complications are shown in Figure 2A–2L. Intervention duration was not significantly different between the two groups (p = 0.41). Bipolar techniques were associated with a shorter catheterization time (mean difference: 17.14 min; p < 0.00001) and a shorter length of hospital stay (mean difference: 0.79 d; p = 0.003). However, even if statistically significant, those data did not have the magnitude to reach clinical relevance. Immediate complications were also reduced in the B-TURP arms, with a significant difference noted on the transfusion rate (OR: 0.49; p = 0.0009), hemoglobin drop (mean difference: 0.43; p < 0.00001), clot urinary retention (OR: 0.47; p = 0.0002), and overall immediate reoperation rate (OR: 0.43; p = 0.02). Decline of serum sodium was less important after B-TURP, and no transurethral resection syndrome was



Μ.	В	-TURF	•	М	-TURP	•		Mean Difference	Mean Difference
Study or Subgroup	Mean	SD	Total	Mean	SD	Total	Weight	IV, Fixed, 95% CI	IV, Fixed, 95% Cl
Akman et al	10.3	3	127	10.8	2.9	130	9.4%	-0.50 [-1.22, 0.22]	
Chen et al	4.2	2.6	50	4.1	2.3	50	5.3%	0.10 [-0.86, 1.06]	
Erturhan et al	4	2	120	4	2	120	19.2%	0.00 [–0.51, 0.51]	
lori et al	7	1.7	27	6.7	4	26	1.8%	0.30 [–1.37, 1.97]	
Kumar et al	6.94	1.25	57	7.07	1.22	60	24.5%	-0.13 [-0.58, 0.32]	
Mamoulakis et al	7.7	4	88	7.5	4.8	73	2.6%	0.20 [–1.18, 1.58]	•
Nuhoglu et al	5.4	3.7	24	5.2	3.2	26	1.3%	0.20 [–1.72, 2.12]	· · ·
Seckiner et al	8.7	4.1	23	8.3	2.9	21	1.1%	0.40 [-1.68, 2.48]	
Singhania et al	6.13	0.94	30	6.23	0.94	30	21.7%	-0.10 [-0.58, 0.38]	
Xie et al	6.5	2.03	110	6.79	2.59	110	13.0%	-0.29 [-0.90, 0.32]	
Total (95% CI)			656			646	100.0%	-0.12 [-0.34, 0.11]	

Heterogeneity:  $\chi^2 = 2.58$ , df = 9 (p = 0.98); l<sup>2</sup> = 0% Test for overall effect: Z = 1.02 (p = 0.31)



N.	в	-TURF	•	N	I-TURP			Mean Difference	Mean Difference
Study or Subgroup	Mean	SD	Total	Mean	SD	Total	Weight	IV, Random, 95% CI	IV, Random, 95% CI
Akman et al	17.1	3.1	127	16.3	4.7	130	15.2%	0.80 [-0.17, 1.77]	
Bhansali et al	16.6	2.64	34	15.9	3.126	3	4.9%	0.70 [–2.95, 4.35]	
Chen et al	23.2	8.1	50	22.2	8.8	50	5.6%	1.00 [-2.32, 4.32]	
Erturhan et al	19.5	3.5	120	18.5	33	120	2.2%	1.00 [–4.94, 6.94]	
Giulianelli et al	26.7	2.2	80	23.2	9	80	9.9%	3.50 [1.47, 5.53]	
lori et al	24.2	5	27	23.2	9	26	4.4%	1.00 [–2.94, 4.94]	
Kumar et al	19.93	5.17	57	18.8	4.88	60	10.8%	1.13 [–0.69, 2.95]	
Mamoulakis et al	19.3	8.1	88	19.8	8.9	73	7.5%	–0.50 [–3.15, 2.15]	
Nuhoglu et al	17.1	2.7	24	17.9	3.1	26	11.9%	-0.80 [-2.41, 0.81]	
Seckiner et al	18.8	6.9	23	15.7	6.3	21	4.5%	3.10 [-0.80, 7.00]	
Singhania et al	18.52	2.07	30	15.42	2.31	30	14.5%	3.10 [1.99, 4.21]	
Xie et al	28.05	8.69	110	27.37	8.91	110	8.7%	0.68 [-1.65, 3.01]	
Total (95% CI)			770			729	100.0%	1.26 [0.31, 2.21]	•
Heterogeneity: Tau <sup>2</sup> =	1.30; χ <sup>2</sup>	<sup>2</sup> = 25.	17, df =	11 (p =	0.009);	l² = 56	i%		
Test for overall effect:	Z = 2.60	(p = 0	).009)						
		v.	,						Favors M-TURP Favors B-TURP

О.	Expe	erimer	ital	с	ontrol			Mean Difference	е	Mean Difference
Study or Subgroup	Mean	SD	Total	Mean	SD	Total	Weight	IV, Random, 95	% CI	IV, Random, 95% Cl
Erturhan et al	2	1	120	2	1	120	20.2%	0.00 [-0.25, 0	0.25]	
lori et al	1	1	27	1	1	26	9.1%	0.00 [-0.54, 0	0.54]	
Kumar et al	1.67	0.61	57	1.59	0.65	60	21.7%	0.08 [-0.15, 0	0.31]	
Mamoulakis et al	1.1	1	88	1.1	1.2	73	15.6%	0.00 [-0.35, 0	0.35]	
Seckiner et al	1.8	0.8	23	2	0.8	21	10.8%	-0.20 [-0.67, 0	-	
Xie et al	2.15	0.58	110	2.56	0.97	110	22.6%	-0.41 [-0.62, -	0.20]	
Total (95% CI)			425			410	100.0%	-0.10 [-0.29, 0	.10]	
Heterogeneity: Tau <sup>2</sup>					0.0 = 0.0	4);  ² =	58%		-	-0.5 -0.25 0 0.25 0.5
Test for overall effect	: Z = 0.9	99 (p :	= 0.32)							Favors B-TURP Favors M-TUF
Р.	B	-TURF	•	M-	TURP			Mean Difference	,	Mean Difference
Study or Subgroup	Mean	SD	Total	Mean	SD	Total	Weight	IV, Fixed, 95%	CI	IV, Fixed, 95% CI
lori et al	22	6.8	24	24	7.1	26	19.4%	–2.00 [–5.85, 1	.85]	
Kumar et al	24.8	6.3	57	25.01	6.53	60	53.3%	-0.21 [-2.53, 2	2.11]	
Nuhoglu et al	25.3	8.1	23	28.5	7.5	21	13.6%	-3.20 [-7.81, 1	.41]	
Seckiner et al	29	8	27	31	9	26	13.7%	-2.00 [-6.59, 2	2.59]	
Total (95% CI)			131			133	100.0%	-1.21 [-2.91, 0	.49]	•
Heterogeneity: $\chi^2 = 1$	.70. df =	= 3 (p	= 0.64	):   <sup>2</sup> = 09	%				-	
Test for overall effect:				,,,	•				-10	
~		- 0-	,						Fa	avors B-TURP Favors M-TURF
Q.	B-	TURP		М	-TURP	•		Mean Difference	e	Mean Difference
Study or Subgroup	Mean	SD	Total	Mean	SD	Total	Weight	IV, Random, 95	% CI	IV, Random, 95% CI
Erturhan et al	15	5	120	25	10	120	21.7%	-10.00 [-12.00, -8	3.00]	+
Giulianelli et al	10	10	80	27	50	80	10.9%	-17.00 [-28.17, -5	5.83]	
lori et al	24.7	32.5	88	20.2	36.8	73	11.2%	4.50 [-6.33, 15	5.33]	
Kumar et al		14.14	57	26.71	14.87	60	18.2%		-	
Mamoulakis et al	33	19	24	35	15	26	12.6%		-	
Nuhoglu et al	12.02	7.49	110	16.2	10.89	110	21.4%		-	
Xie et al	20	35	27	27	50	26	4.0%	-7.00 [-30.32, 16	5.32]	-
Total (95% CI)			506			495	100.0%	-4.15 [-9.27, 0	.98]	-
Heterogeneity: Tau <sup>2</sup>	= 30.37;	$\chi^2 =$	39.80,	df = 6 (	p < 0.	00001)	; l² = 85	%	-	-20 -10 0 10 20
Test for overall effect	: Z = 1.8	59 (p =	= 0.11)							Favors B-TURP Favors M-TU
R.	B-	TURF		м-ти	RP			Odds Ratio		Odds Ratio
Study or Subgroup	Eve	nts 1	otal	Events		I Wei	ight M	-H, Fixed, 95% C	:	M-H, Fixed, 95% Cl
Akman et al		8	127	6	130	0 13	.1%	1.39 [0.47, 4.12]		
Autorino et al		1	35	1	3	52	.3%	1.00 [0.06, 16.65]		
Erturhan et al		5	120	4	120	0 9	.1%	1.26 [0.33, 4.81]		
Fagerström et al		2	95	1	90			1.91 [0.17, 21.48]		
Geavlete et al		17	170	16	17(		.0%	1.07 [0.52, 2.19]		
Ho et al		3		10				3.40 [0.34, 33.86]		
		3 1	48 27		52					
lori et al			27	1	26			0.96 [0.06, 16.22]		
Kim et al		1	25	2			.5%	0.48 [0.04, 5.65]		
Kumar et al		0	57	1	60		.4%	0.34 [0.01, 8.64]		
Mamoulakis et al		9	121	8	13		.5%	1.28 [0.48, 3.42]		
Nuhoglu et al		1	27	0	30			3.45 [0.13, 88.40]		
Seckiner et al		2	24	1	24	4 2		2.09 [0.18, 24.73]		
Singh et al		1	30	1	30	0 2	.3%	1.00 [0.06, 16.76]		
Yang et al		1	58	2	59	94	.6%	0.50 [0.04, 5.67]		
Total (95% CI)			964		986	6 100	.0%	1.20 [0.80, 1.80]		•
Total events		52		45						
Heterogeneity: $\chi^2 = 3$	3.38, df	= 13 (	p = 1.0	00); l² =	0%					
Test for overall effect					U 70				0.01 Favo	0.1 1 10 ors B-TURP Favors M-TURP


Fig. 2. (Continued)

S.	B-TU	RP	M-TU	RP		Odds Ratio	Odds Ratio
Study or Subgroup	Events	Total	Events	Total	Weight	M-H, Fixed, 95% C	CI M-H, Fixed, 95% CI
Akman et al	5	127	6	130	47.1%	0.85 [0.25, 2.85]	
Erturhan et al	0	120	0	120		Not estimable	,
Geavlete et al	2	170	4	170	32.7%	0.49 [0.09, 2.73]	
Kim et al	1	25	1	25	7.9%	1.00 [0.06, 16.93]	
Nuhoglu et al	0	27	0	30		Not estimable	•
Yang et al	0	58	1	59	12.2%	0.33 [0.01, 8.35]	I
Total (95% CI)		527		534	100.0%	0.68 [0.28, 1.65]	-
Total events	8		12				
Heterogeneity: $\chi^2 = 0.5$	52, df = 3 (	p = 0.9	1); l² = 0%	6			
Test for overall effect:	Z = 0.85 (	p = 0.40	))				0.01 0.1 1 10 100 Favors B-TURP Favors M-TURP

Т.	B-TU	RP	M-TU	RP		Odds Ratio	Odds Ratio
Study or Subgroup	Events	Total	Events	Total	Weight	M-H, Random, 95% Cl	M-H, Random, 95% Cl
Erturhan et al	0	120	5	120	8.3%	0.09 [0.00, 1.59]	
Fagerström et al	2	95	4	90	16.4%	0.46 [0.08, 2.59]	
Geavlete et al	16	170	15	170	28.7%	1.07 [0.51, 2.25]	- <b>+</b> -
Giulianelli et al	2	80	10	80	18.2%	0.18 [0.04, 0.85]	
Mamoulakis et al	20	121	12	135	28.4%	2.03 [0.95, 4.35]	
Nuhoglu et al	0	27	0	30		Not estimable	
Total (95% CI)		613		625	100.0%	0.66 [0.25, 1.72]	•
Total events	40		46				
Heterogeneity: Tau <sup>2</sup> =	0.69; χ <sup>2</sup> =	11.81,	df = 4 (p	= 0.02	); I² = 66%		
Test for overall effect:	Z = 0.86 (/	0 = 0.39	9)				0.005 0.1 1 10 200 Favors B-TURP Favors M-TURP

U.	Expe	erimen	tal	С	ontrol			Mean Difference	Mean D
Study or Subgroup	Mean	SD	Total	Mean	SD	Total	Weight	IV, Fixed, 95% CI	IV, Fixe
Chen et al	3.7	2.7	50	3.8	2.6	50	24.0%	-0.10 [-1.14, 0.94]	
Mamoulakis et al	8	4.4	82	7.1	4	69	14.4%	0.90 [-0.44, 2.24]	_
Xie et al	7.2	1.65	78	6.58	2.43	79	61.6%	0.62 [-0.03, 1.27]	

Total (95% CI)	210	198	100.0%	0.49 [-0.02, 1.00]	
Heterogeneity: $\chi^2 = 1.75$ , df	= 2 (p = 0.42); l <sup>2</sup> = 0%				
Test for overall effect: Z = 1.	88 (p = 0.06)				F

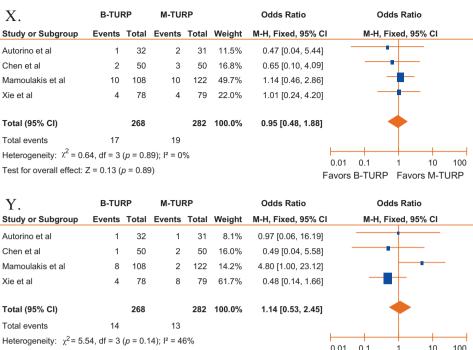


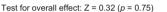
V.	В	TURP		M-	TUR	Р		Mean Difference		Mean I	Differ	ence	
Study or Subgroup	Mean	SD	Total	Mean	SD	Total	Weight	IV, Fixed, 95% Cl		IV, Fix	ed, 95	5% CI	
Chen et al	25.5	9	50	24.8	8.3	50	15.3%	0.70 [-2.69, 4.09]					
Mamoulakis et al	19.5	7.3	82	19.4	8.9	69	25.5%	0.10 [–2.53, 2.73]			-		
Xie et al	26.41	5.22	78	24.94	5.8	79	59.2%	1.47 [-0.26, 3.20]			+		-
Total (95% CI)			210			198	100.0%	1.00 [-0.32, 2.33]					
Heterogeneity: $\chi^2 = 0$	.77, df =	2 (p =	0.68); I	<sup>2</sup> = 0%					_4	-2	0	2	+
Test for overall effect:	Z = 1.48	(p = 0	.14)						-	-2 s M-TURP	•	-	4 URP

Mean Difference Mean Difference

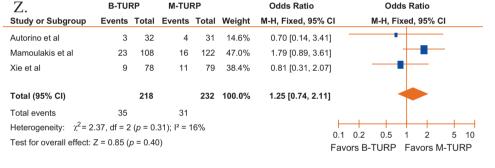
W.	Expe	erimen	tal	С	ontrol			Mean Difference		Mean	Differe	ence	
Study or Subgroup	Mean	SD	Total	Mean	SD	Total	Weight	IV, Random, 95%	CI	IV, Ran	dom, 9	5% CI	
Mamoulakis et al	27.8	27.3	82	20.2	36.9	69	37.0%	7.60 [–2.92, 18.12	2]	-	_		
Xie et al	11.72	4.85	78	14.44	8.31	79	63.0%	-2.72 [-4.85, -0.5	59]	-			
Total (95% CI)			160			148	100.0%	1.10 [–8.67, 10.87	'n				
Heterogeneity: Tau <sup>2</sup> =	38.25; ;	χ <sup>2</sup> = 3.	55, df =	1 (p = 0	0.06);	² = 72%	6		-20	-10	0	10	20
Test for overall effect:	Z = 0.22	(p = 0	.83)						Fav	ors B-TURP	Favo	ors M-TU	RP

Fig. 2. (Continued)











seen in any study in the B-TURP arm. There was a significant lower rate of postoperative urinary retention (OR: 0.68; p = 0.04) in the B-TURP group. The rate of postoperative urinary tract infection (UTI) was similar in both groups.

### 3.3.2. Efficacy

At 12 mo, a meta-analysis of RCTs evaluating bipolar devices showed no significant difference between B-TURP and M-TURP on IPSS, QoL score, PVR, and prostate volume. B-TURP procedures, however, seemed to be associated with a higher  $Q_{max}$  (Fig. 2M–2Q).

Long-term data were very scarce in the literature, with only three studies available for meta-analysis [26,27,33]. There was a trend for a significantly lower IPSS after M-TURP but no significant differences on objective parameters (PVR volume and  $Q_{max}$ ) (Fig. 2U–2W). Due to the heterogeneity of the data, high dropout rate, and variable length of follow-up in the three studies selected for metaanalysis, these results should be considered with caution. Stronger data with long-term follow-up are needed.

### 3.3.3. Short- and long-term complications

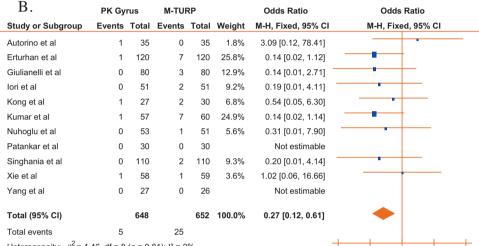
Data on short- and long-term complications are shown in Figure 2R–2T and 2X–2Z. At 12-mo follow-up, rate of urethral stricture/bladder neck contracture and incontinence (defined in most papers as stress urinary incontinence that appeared after the intervention) were similar following M-TURP and B-TURP. Overall reoperation rate at 1 yr was low and not significantly different between groups. Other complications, such as sexual dysfunction and storage symptoms, were not suitable for meta-analysis due to lack of reliable data. Only four studies reported complications between 24 mo and 60 mo. No difference was seen between groups for the incidence of urethral strictures, bladder neck contractures, and reoperations. Other outcomes were underreported.

# 3.4. Separate analyses for bipolar transurethral resection of the prostate devices versus monopolar transurethral resection of the prostate

The literature contained enough data to compare efficacy and complications end points after the Gyrus-PK device versus

А.	PI	K Gyrus	6	N	I-TURP			Mean Difference	Mean Difference
Study or Subgroup	Mean	SD	Total	Mean	SD	Total	Weight	IV, Random, 95% CI	IV, Random, 95% C
Erturhan et al	36	19	120	57	24	120	11.6%	-21.00 [-26.48, -15.52]	
Giulianelli et al	58	14.6	80	59	18	80	11.8%	-1.00 [-6.08, 4.08]	
Huang X et al	75.77	22.63	71	71.22	19.85	65	10.7%	4.55 [-2.59, 11.69]	+
Kim et al	54	13.6	25	57	15.4	25	10.1%	-3.00 [-11.05, 5.05]	
Kumar et al	46.03	16.72	57	45.73	15.29	60	11.4%	0.30 [-5.51, 6.11]	
Nuhoglu et al	55	9.7	27	52	13.2	30	11.3%	3.00 [-2.97, 8.97]	
Patankar et al	49.99	12.35	53	57.88	18.95	51	11.2%	-7.89 [-14.06, -1.72]	
Seckiner et al	52.9	12.8	24	52.9	16.3	24	10.0%	0.00 [-8.29, 8.29]	
Xie et al	55.03	16.3	110	60.01	20.1	110	11.9%	-4.98 [-9.82, -0.14]	
Total (95% CI)			567			565	100.0%	-3.47 [-8.76, 1.81]	-

Heterogeneity: Tau<sup>2</sup> = 54.87;  $\chi^2$  = 53.86, df = 8 (*p* < 0.00001); l<sup>2</sup> = 85% Test for overall effect: Z = 1.29 (*p* = 0.20)



Heterogeneity:  $\chi^2 = 4.46$ , df = 8 (p = 0.81); l<sup>2</sup> = 0% Test for overall effect: Z = 3.16 (p = 0.002)



-20 -10 0

10 20

Favors PK Gyrus Favors M-TURP

C.	Gy	rus P	к	M	-TURF	•		Mean Difference	Mean I	Difference	
Study or Subgroup	Mean	SD	Total	Mean	SD	Total	Weight	IV, Random, 95% CI	IV, Ran	dom, 95% Cl	
Huang X et al	0.71	0.42	71	1.15	0.53	65	34.5%	-0.44 [-0.60, -0.28	] 📕		
Kim et al	1.5	1	25	2.7	1.2	25	14.6%	–1.20 [–1.81, –0.59	]		
Kong et al	0.6	1.48	51	1.8	1.41	51	16.2%	-1.20 [-1.76, -0.64	]		
Xie et al	1.22	0.54	110	1.58	0.65	110	34.7%	-0.36 [-0.52, -0.20	] 🗖		
Total (95% CI)			257			251	100.0%	-0.65 [-0.94, -0.35]	ı 🔶		
Heterogeneity: Tau <sup>2</sup> =	0.06; χ <sup>2</sup>	= 13.	38, df =	: 3 (p = 0	0.003)	; l² = 78	3%				
Test for overall effect:	Z = 4.27	' (p < 0	.0001)						–2 –1 Favors PK Gyrus	0 1 Favors M-TUF	2 RP

D.	PK	Gyru	s	M	-TURP	•		Mean Difference	Mean D	oifference
Study or Subgroup	Mean	SD	Total	Mean	SD	Total	Weight	IV, Random, 95% C	IV, Rand	om, 95% Cl
Autorino et al	0.6	0	35	0.9	0	35		Not estimable		
Huang X et al	2.02	0.53	71	4.57	0.71	65	27.0%	–2.55 [–2.76, –2.34	] 📍	
Kim et al	1.1	2.5	25	4.2	3.1	25	21.1%	-3.10 [-4.66, -1.54	]	
Kong et al	1.03	2.36	51	5.01	1.77	51	25.2%	-3.98 [-4.79, -3.17	] —	
Singhania et al	1.3	0	30	4.12	0	30		Not estimable		
Xie et al	1.62	1.31	110	2.03	1.35	110	26.7%	-0.41 [-0.76, -0.06	] –	F
Total (95% CI)			322			316	100.0%	-2.45 [-3.97, -0.94	] 🔶	
Heterogeneity: Tau <sup>2</sup> =	2.20; x <sup>2</sup>	<sup>2</sup> = 128	3.34, df	= 3 (p <	< 0.000	001); l²	= 98%			+ + +
Test for overall effect:				-		,			-4 -2 Favors PK Gyrus	0 2 4 Favors M-TURP

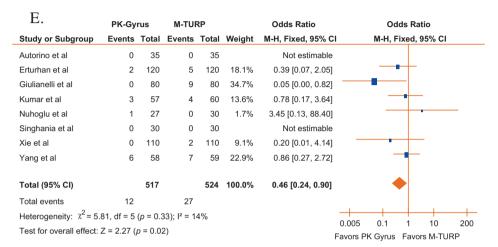
Fig. 3 – Meta-analysis of efficacy and complications is studies comparing Gyrus plasmakinetic bipolar resection with monopolar transurethral resection of the prostate. (A) Intervention duration; (B) transfusion rate; (C) hemoglobin loss; (D) sodium decrease; (E) immediate acute urinary retention; (F) clot retention; (H) recatheterization; (I) length of stay; (J) International Prostate Symptom Score at 12 mo; (K) maximum flow rate at 12 mo; (L) prostate volume at 12 mo; (M) stricture at 12 mo.

CI = confidence interval; M-TURP = monopolar transurethral resection of the prostate; PK Gyrus, Gyrus plasmakinetic bipolar resection; SD = standard deviation.

M-TURP and after the transurethral resection in saline (TURis) procedure versus M-TURP for short-term outcomes only. Most reports dealt with the Gyrus-PK device (Table 1). When the data were fit for meta-analysis (that was the case for all immediate- and short-term outcomes except UTI rate, reoperation rates, and incontinence at 1-yr follow-up), Gyrus-PK versus M-TURP comparison led to exactly the same results as obtained here for global B-TURP procedures (Fig. 3). The opposite head-to-head comparison of TURis versus M-TURP

showed no significant difference between the two techniques for the duration of intervention, clot retention, and catheterization time (Fig. 4). These results may be due to weaker data quality compared with Gyrus-PK, and a lack of power cannot be excluded to explain those results.

The advantages of the Karl Storz B-TURP device were detailed in the high-quality RCT published by Mamoulakis et al. [27]. This trial showed comparable advantages of the bipolar arm regarding perioperative outcomes, as well as no



F. PK Gyrus M-TURP Odds Ratio **Odds Ratio** Study or Subgroup Events Total Events Total Weight M-H, Fixed, 95% CI M-H, Fixed, 95% CI Autorino et al 2 35 35 7.4% 0.47 [0.08, 2.75] 4 Erturhan et al 2 120 17 120 32.6% 0.10 [0.02, 0.46] Giulianelli et al 80 80 7.7% 0.24 [0.03, 2.20] 1 4 27 0.16 [0.02, 1.49] lori et al 1 5 26 9.6% Kumar et al 2 57 6 60 11.0% 0.33 [0.06, 1.69] Patankar et al 0 53 2 51 4.9% 0.19 [0.01, 3.95] 24 0 24 Seckiner et al 0 Not estimable 0 30 0 Singhania et al 30 Not estimable 110 8 0 12 [0 01 0 95] Xie et al 1 110 15.5% 7 1.36 [0.47, 3.95] Yang et al q 58 59 11.4% Total (95% CI) 594 595 100.0% 0.32 [0.19, 0.56] Total events 18 53 Heterogeneity:  $\chi^2 = 11.01$ , df = 7 (p = 0.14);  $I^2 = 36\%$ 0.01 0.1 10 100 Test for overall effect: Z = 4.06 (p < 0.0001)

Favors GYRUS PK Favors M-TURP

G.	Pł	K-Gyru	5	r	M-TURP			Mean Difference		Mear	Differer	ice	
Study or Subgroup	Mean	SD	Total	Mean	SD	Total	Weight	IV, Random, 95%	CI	IV, Ra	ndom, 95	5% CI	
Bhansali et al	19.05	3.92	34	39.25	10.223	33	10.0%	-20.20 [-23.93, -16.4	7]	-			
Erturhan et al	72	26.4	120	108	26.4	120	9.4%	-36.00 [-42.68, -29.3	2]	-			
Giulianelli et al	24	12	80	48	48	80	8.2%	-24.00 [-34.84, -13.1	6]	-			
lori et al	23	4	27	31.9	4	26	10.2%	-8.90 [-11.05, -6.7	5]	7	r		
Kim et al	56	29	25	88	36	25	6.0%	-32.00 [-50.12, -13.8	8]				
Kong et al	37.2	15.03	51	57.7	17.31	51	9.5%	-20.50 [-26.79, -14.2	1]				
Kumar et al	35.07	7.14	57	36.56	6.77	60	10.2%	-1.49 [-4.01, 1.0	3]		•		
Nuhoglu et al	47	5.6	27	75.7	12.5	30	9.8%	-28.70 [-33.65, -23.7	5]	-			
Patankar et al	18.44	2.7	53	42.4	15.12	51	9.9%	-23.96 [-28.17, -19.7	5]				
Seckiner et al	75.4	8.4	24	75.4	33.6	24	7.3%	0.00 [–13.86, 13.8	6]	_	-	-	
Xie et al	64.8	19.2	110	86.64	27.6	110	9.5%	-21.84 [-28.12, -15.5	6]				
Total (95% CI)			608			610	100.0%	-19.57 [-26.50, -12.6	5]	•			
Heterogeneity: Tau <sup>2</sup>	= 121.2	29; χ <sup>2</sup> :	= 242.9	93, df =	: 10 (p <	0.000	01); l² =	96%	+				+
Test for overall effect					0				-50	-25	0	25	50
			2.00	)					Favors F	YK GYRL	JS Favo	ors M-TU	RP

Fig. 3. (Continued)

significant differences between B-TURP and M-TURP arms after a medium follow-up of 24–36 mo. Only two studies evaluated the ACMI Vista CTR (no longer marketed) with short-term follow-up <1 yr; thus no specific analysis was conducted for this device.

## 3.5. Bipolar transurethral resection of the prostate versus other technologies

B-TURP has been compared with HoLEP [23,47], thulium laser enucleation of the prostate (ThuLEP) [22], Eraser laser enucleation of the prostate (ELEP) [44], B-TUVP [32,34], and PKEP [58]. Chen et al. showed similar functional results (on IPSS, Q<sub>max</sub>, and QoL score) for B-TURP and HoLEP after 2-yr follow-up in a large RCT including 280 patients, with HoLEP associated with shorter catheterization and hospitalization durations and lower risk of bleeding [23]. Fayad et al., in a smaller study, found no significant differences in postoper-ative parameters between the two groups [47].

In a long-term RCT, Zhu et al. showed that PKEP was superior to B-TURP on IPSS reduction and  $Q_{max}$ 

improvement after 5 yr in patients with prostates >70 ml, as well as better perioperative outcomes [58].

Yang et al. reported no difference in functional parameters between ThuLEP and Gyrus-PK B-TURP after a follow-up of 18 mo, but favorable short-term outcomes with ThuLEP (reduced hospital stay, catheterization time, and bleeding) [22]. The same conclusions were obtained in favor of ELEP compared with Gyrus-PK B-TURP after 6-mo follow-up [44].

Olympus TURis and B-TUVP using a button-type vaporresection electrode were compared by Geavlete et al. in a three-arm RCT, showing better functional results for the TURis arm, as well as fewer postoperative complications [32].

None of these comparisons was suitable for metaanalysis, and the paucity of the data must lead to cautious interpretation of the results.

### 3.6. Holmium laser enucleation of the prostate

Fifteen RCTs involving HoLEP were retrieved and analyzed. HoLEP was compared with M-TURP in five independent studies [46,48,51,54,56], with M-TURP and transurethral

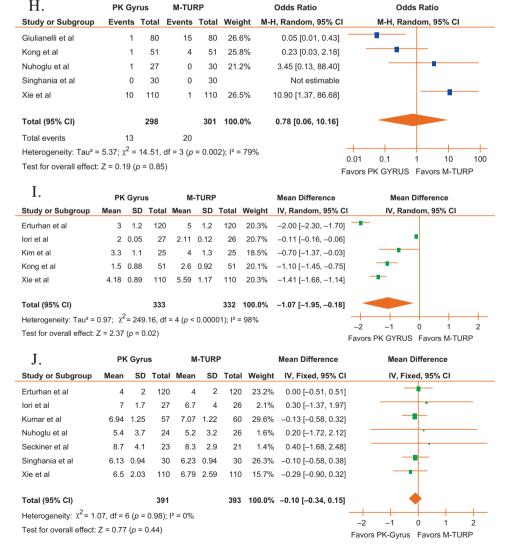
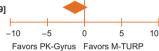


Fig. 3. (Continued)

Κ.	РК	Gyru	s	N	I-TURP			Mean Difference	Mean Difference
Study or Subgroup	Mean	SD	Total	Mean	SD	Total	Weight	IV, Random, 95% CI	IV, Random, 95% CI
Bhansali et al	16.6	2.64	34	15.9	3.126	33	14.0%	0.70 [-0.69, 2.09]	- <b>-</b>
Erturhan et al	19.5	3.5	120	18.5	3	120	17.1%	1.00 [0.18, 1.82]	
Giulianelli et al	26.7	2.2	80	23.2	9	80	10.5%	3.50 [1.47, 5.53]	
lori et al	24.2	5	27	23.2	9	26	4.6%	1.00 [-2.94, 4.94]	
Kumar et al	19.93	5.17	57	18.8	4.88	60	11.6%	1.13 [–0.69, 2.95]	+
Nuhoglu et al	17.1	2.7	24	17.9	3.1	26	12.7%	-0.80 [-2.41, 0.81]	
Seckiner et al	18.8	6.9	23	15.7	6.3	21	4.7%	3.10 [-0.80, 7.00]	
Singhania et al	18.52	2.07	30	15.42	2.31	30	15.6%	3.10 [1.99, 4.21]	
Xie et al	28.05	8.69	110	27.37	8.91	110	9.2%	0.68 [-1.65, 3.01]	
Total (95% CI)			505			506	100.0%	1.40 [0.43, 2.37]	•
Heterogeneity: Tau <sup>2</sup> =	1.25; χ <sup>2</sup>	= 23.4	1, df =	8 (p = 0	0.003); l <sup>2</sup>	² = 66%	)		-4 -2 0 2 4
Test for overall effect:	Z = 2.84	(p = 0	0.005)					F	avors PK GYRUS Favors M-TUR

L.	B-TURP M-TURP					•		Mean Difference	Mean Difference
Study or Subgroup	Mean	SD	Total	Mean	SD	Total	Weight	IV, Fixed, 95% CI	IV, Fixed, 95% CI
lori et al	22	6.8	24	24	7.1	26	19.4%	-2.00 [-5.85, 1.85]	
Kumar et al	24.8	6.3	57	25.01	6.53	60	53.3%	–0.21 [–2.53, 2.11]	
Nuhoglu et al	25.3	8.1	23	28.5	7.5	21	13.6%	-3.20 [-7.81, 1.41]	
Seckiner et al	29	8	27	31	9	26	13.7%	–2.00 [–6.59, 2.59]	
Total (95% CI)			131			133	100.0%	–1.21 [–2.91, 0.49]	

Heterogeneity:  $\chi^2 = 1.70$ , df = 3 (p = 0.64);  $l^2 = 0\%$ Test for overall effect; Z = 1.39 (p = 0.16)



M. **PK Gyrus** M-TURP **Odds Ratio Odds Ratio** Study or Subgroup Events Total M-H, Fixed, 95% CI M-H. Fixed, 95% Cl **Events Total Weight** 1.00 [0.06, 16.65] Autorino et al 1 35 1 35 7.8% Erturhan et al 5 120 4 120 30.7% 1.26 [0.33, 4.81] 27 26 0.96 [0.06, 16,22] lori et al 7.9% 1 1 25 25 0.48 [0.04, 5.65] Kim et al 2 15.4% 1 57 60 0.34 [0.01, 8.64] Kumar et al 0 1 11.6% Nuhoglu et al 27 0 30 3.6% 3.45 [0.13, 88.40] 1 Seckiner et al 24 24 7.4% 2.09 [0.18, 24.73] 2 1 Yang et al 58 2 59 15.6% 0.50 [0.04, 5.67] Total (95% CI) 373 379 100.0% 1.01 [0.46, 2.21] Total events 12 12 Heterogeneity:  $\chi^2$  = 2.09, df = 7 (*p* = 0.95); l<sup>2</sup> = 0% 0.01 0.1 10 Test for overall effect: Z = 0.03 (p = 0.98) Favors PK Gyrus Favors M-TURP



vapor resection of the prostate in one study [75], with OP in three studies [45,53,55], with PKEP in one study [50], with PVP in one study [49], and with B-TURP in one study [47] (Table 1 and Supplemental Table 1). Only the data comparing HoLEP and M-TURP were suitable for meta-analysis.

## 3.6.1. Holmium laser enucleation of the prostate versus monopolar transurethral resection of the prostate

Data derived from six independent studies were considered for meta-analysis containing data on 570 patients. Results are detailed in Figure 2. HoLEP (including enucleation and morcellation) was associated with longer operative time (mean difference of 14.9 min; p < 0.00001). Immediate complications were less numerous with HoLEP. No patient required blood transfusion after HoLEP compared with 8 of 235 after M-TURP; sodium serum levels as well as hemoglobin levels decreased less after HoLEP (Fig. 5). The rate of acute urinary retention, clot retention, recatheterization, short-term reoperation, postoperative UTIs, postoperative storage symptoms, and urethral strictures were not significantly different in the two groups. Overall, HoLEP was associated with a shorter catheterization duration (mean difference: 22.2 h; p < 0.00001) and shorter length of hospital stay (mean difference: 1.4 d; p = 0.0009).

100

At 1-yr follow-up, efficacy analyses revealed better results for HoLEP compared with M-TURP in terms of IPSS (mean difference: 0.91; p = 0.003),  $Q_{max}$  (mean difference: 1.59 ml/s; p = 0.02), and PVR (mean difference: 18.69; p < 0.00001), but difference on QoL score was not significant (Fig. 6A–6D). Although only based on two studies, long-term results after 3–8 yr still seemed to favor HoLEP

(Fig. 6E and 6F). Very few data were available on long-term complications.

## 3.6.2. Holmium laser enucleation of the prostate versus open prostatectomy

Three RCTs compared HoLEP and OP [45,53,55], with one focused on cost analysis [45]. All these trials included patients with prostates >100 ml. These studies showed significantly longer operation duration for HoLEP (mean difference: 24.9 min; p = 0.01) compared with OP. However, HoLEP was associated with a shorter catheterization duration (mean difference: 98 h; p = 0.01) as well as a shorter hospital stay (mean difference: 4.3 d; p = 0.004). Evaluation of immediate complications has shown that the risk of perioperative blood transfusion was higher after OP than HoLEP (relative risk: 6.09; p < 0.0001). Based on the two clinical trials focused on efficacy and complications, the results were comparable in the two groups for both IPSS and

Q<sub>max</sub>, after short-term and long-term follow-up. Complications were also similar in terms of reoperation, strictures, and incontinence [53,55].

## 3.6.3. Holmium laser enucleation of the prostate compared with other techniques

Fayad et al. compared HoLEP with B-TURP (TURis Surg-Master, Olympus) in a small short-term RCT including 60 patients with medium-size prostates. The two techniques were found to be safe with HoLEP having a longer operative time [47]. Neill et al. compared HoLEP with PKEP in a small RCT with 1-yr follow-up, suggesting that comparable results could be obtained in terms of complications and functional outcomes [50]. Based on this single trial, no firm statement could be made on the comparison between B-TURP or PKEP and HoLEP, and additional studies are warranted.

Finally, HoLEP was compared with PVP-120W in a recent RCT from Elmansy et al., who included only patients with

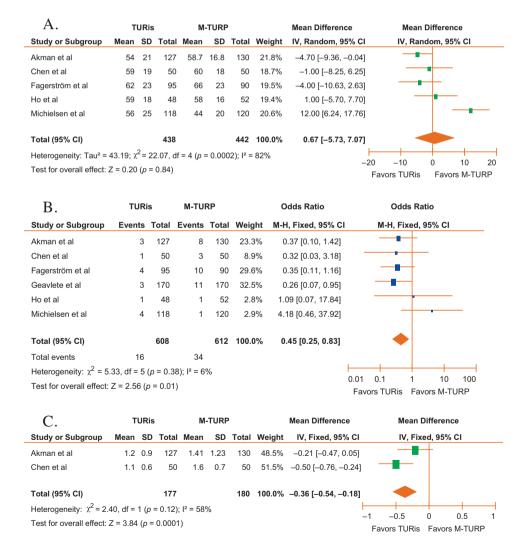


Fig. 4 – Meta-analysis of efficacy and complications in studies comparing transurethral resection in saline bipolar resection with monopolar transurethral resection of the prostate (M-TURP). (A) Intervention duration; (B) blood transfusion; (C) hemoglobin loss; (D) sodium decrease; (E) immediate acute urinary retention; (F) clot retention; (G) catheterization time; (H) recatheterization; (I) International Prostate Symptom Score at 12 mo; (J) maximum flow rate at 12 mo; (K) strictures at 12 mo.

CI = confidence interval; M-TURP = monopolar transurethral resection of the prostate; SD = standard deviation; TURis = transurethral resection in saline.

prostates >60 ml [49]. Despite significant limitations (unusually high rate of conversion of PVP procedure to TURP, use of the HPS device that is no longer marketed, as well as methodological flaws), the results obtained in the short term suggest that HoLEP may be more adequate for BPO relief when due to larger prostates. Once again, further evaluations are needed against the GreenLight XPS device, with a better design to generate more relevant comparative data for these two techniques.

### 3.7. GreenLight photovaporization of the prostate

D.

The literature search retrieved 10 RCTs on PVP, evaluating the GreenLight 80W device in four studies [67–70] and the GreenLight HPS 120W device in six studies [61–66]. No RCT published to date was conducted with the GreenLight XPS 180W, except the recently published Goliath study, with only a 6-mo follow-up [77]. For better consistency of the results, the meta-analysis was conducted by including only studies using the GreenLight 120W HPS. Six RCTs

TURis

M-TURP

Mean Difference

compared PVP-120W with M-TURP including 697 patients [61–66].

Results of the meta-analysis are shown in Fig. 7. Operating time was slightly longer with PVP-120W (mean difference: 9.37 min; p < 0.0001). Immediate outcome significantly favored PVP with a lower risk of perioperative transfusion (OR: 0.10; p < 0.0001), reduced time of postoperative catheterization (mean difference: 32.36 h; p < 0.0001), and shorter length of stay (mean difference: 1.85 d; p < 0.0001 [1.59–2.09]). The rate of postoperative acute urinary retention and UTI was not different between the two groups. The remaining immediate outcomes were not suitable for meta-analysis.

Functional outcomes at 12 mo were not significantly different between groups (Fig. 7J–7L). These results advocate for comparative outcomes for PVP and TURP in the short term. Unfortunately, no midterm data were available to compare the efficacy of the two techniques after 12 mo. Three studies reporting the complication rate at midterm follow-up, however, showed that intervention for urethral

Mean Difference

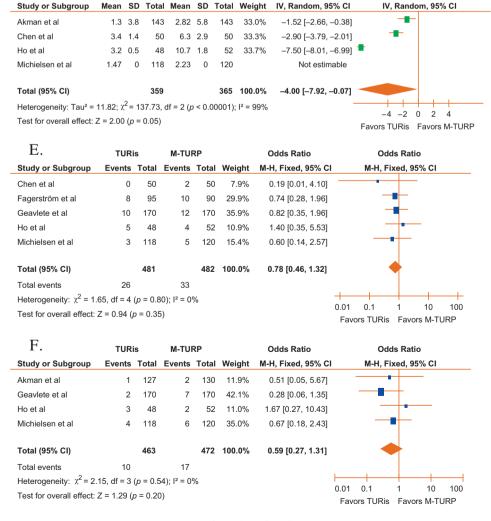
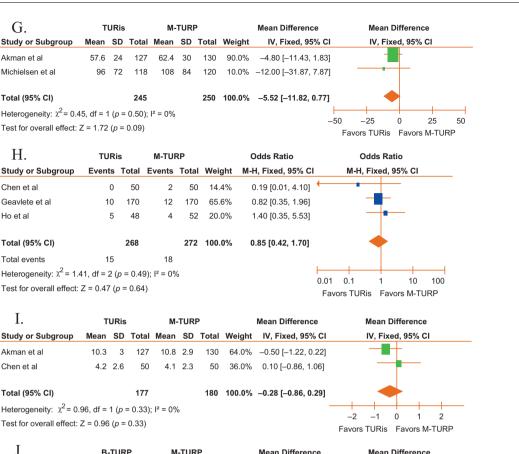
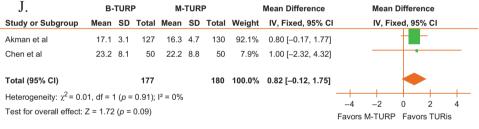
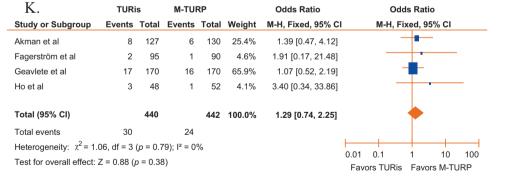


Fig. 4. (Continued)









stricture and for bladder neck contractures were comparable in the two groups [65,66]. The rate of reoperation for BPO recurrence seemed slightly higher after PVP, but the small size of the samples has to be considered for interpretation of these results.

G.

Study or Subgroup Akman et al

Michielsen et al

Total (95% CI)

Η.

Chen et al

Ho et al

Geavlete et al

Total (95% CI)

Total events

I.

Akman et al

Chen et al

Total (95% CI)

Study or Subgroup

Study or Subgroup

TURis

245

57.6 24 127

Test for overall effect: Z = 1.72 (p = 0.09)

Test for overall effect: Z = 0.47 (p = 0.64)

Test for overall effect: Z = 0.96 (p = 0.33)

96 72 118

TURis

0

10 170

5 48

15

TURis

10.3 3 127

4.2 2.6

50

177

50

268

#### 3.8. Other transurethral techniques

Several other techniques have been investigated in the literature, based on enucleation (bipolar enucleation [8], Gyrus-PK enucleation [50,57–60], diode enucleation [43], Eraser enucleation [44], ThuLEP [35]), electrovaporization or vapor resection (with Olympus mushroom electrode [21,32,34,35]), Wing loop manufactured by Wolf [75], Gyrus-PK [38–42], or thulium [72–74]. All these techniques have been compared with various surgical alternatives, without enough consistent data suitable for meta-analysis (Table 1). Gyrus-PK enucleation (PKEP) has been investigated as an alternative to M-TURP [57], B-TURP [58], HoLEP [50], and OP [59,60] in large prostates. This technique showed promising results, as efficacious as OP with fewer complications in some reports [59], but further data are needed to compare PKEP with HoLEP to be considered the standard enucleation technique. Enucleation using an Olympus bipolar device

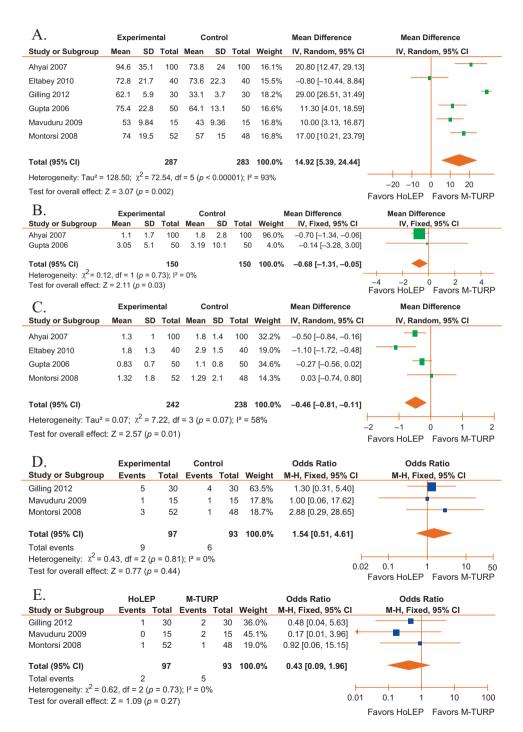


Fig. 5 – Meta-analysis of short-term complications after holmium laser enucleation of the prostate compared with monopolar transurethral resection of the prostate. (A) Intervention duration; (B) sodium decrease; (C) hemoglobin decrease; (D) acute urinary retention; (E) clot retention; (F) recatheterization; (H) reoperation; (I) catheter duration; (J) length of stay; (K) storage symptoms; (L) strictures after 1 yr; (M) urinary tract infections. CI = confidence interval; HoLEP = holmium laser enucleation of the prostate; M-TURP = monopolar transurethral resection of the prostate; SD = standard deviation.

was compared with OP in a single short-term RCT at the moment [8], as well as enucleation techniques using thulium [22,71], Diode [43], or Eraser [44], so that these procedures can still be considered under development.

Studies about vapor-resection hybrid techniques using the Olympus system were all short-term trials with <1-yr follow-up [34–37]. TUVP using the Gyrus device was mainly compared with M-TURP [38–42] in rather small prostates through five independent studies with follow-up up to 100 mo. Main functional results were contradictory, and the heterogeneity of the trials, nonstandardized technique, as well as the methodological limitations of these reports, do not allow any firm conclusions. ThuLEP using the Revolix laser was compared with TURP in three heterogeneous short-term trials [72–74], suggesting favorable outcomes, but further studies are warranted.

### 3.9. Sexual adverse events after transurethral techniques

Evaluation of sexual function after transurethral procedures for BPO relief is difficult for a number of reasons. First, the pathophysiology of erectile dysfunction and ejaculation dysfunction is still poorly understood, even following the historical techniques that have been largely evaluated [78]. Second, the evaluation of sexuality covers not only erection and ejaculation, but a number of other domains (eg, satisfaction, orgasm, desire). Third, several confounding factors have been shown to interact with sexual symptoms,

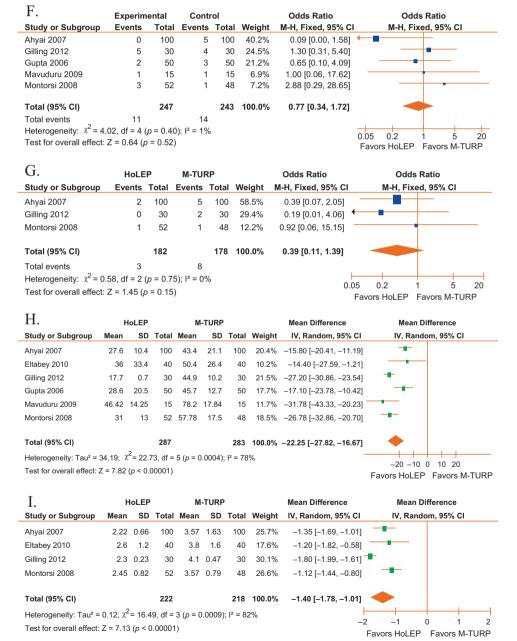
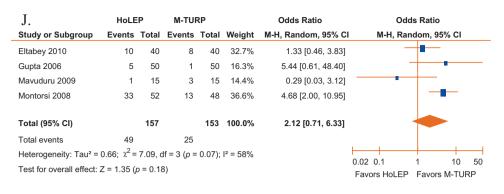


Fig. 5. (Continued)



К.	HoLE	P	M-TUP	RP		Odds Ratio	Odds Ratio			
Study or Subgroup	Events Total		Events Total		Weight	M-H, Fixed, 95% C	M-H, Fixed, 95% Cl			
Ahyai 2007	3	100	1	100	6.1%	3.06 [0.31, 29.95]				
Eltabey 2010	1	40	2	40	12.3%	0.49 [0.04, 5.60]				
Gilling 2012	1	30	3	30	18.4%	0.31 [0.03, 3.17]				
Gupta 2006	1	50	2	50	12.4%	0.49 [0.04, 5.58]				
Mavuduru 2009	0	15	3	15	21.5%	0.12 [0.01, 2.45]				
Montorsi 2008	0	52	4	48	29.3%	0.09 [0.00, 1.80]				
Total (95% CI)		287		283	100.0%	0.42 [0.17, 1.03]	•			
Total events	6		15							
Heterogeneity: $\chi^2 = 4.6$	69, df = 5	(p = 0.4	46); I² = 0	%						
Test for overall effect: 2	Z = 1.91 (j	0.06 = 0	6)				0.005 0.1 1 10 200 Favors HoLEP Favors M-TURP			
L.	HoLEP	•	M-TURP	•		Odds Ratio	Odds Ratio			

L.	HoLE	Р	M-TUP	RP		Odds Ratio	Odds Ratio		
Study or Subgroup	r Subgroup Events Total E				Weight	M-H, Fixed, 95% C	M-H, Fixed, 95% CI		
Ahyai 2007	1	100	1	100	4.6%	1.00 [0.06, 16.21]			
Eltabey 2010	8	40	12	40	44.3%	0.58 [0.21, 1.63]			
Gilling 2012	1	30	0	30	2.2%	3.10 [0.12, 79.23]			
Gupta 2006	1	50	1	50	4.5%	1.00 [0.06, 16.44]			
Mavuduru 2009	2	15	0	15	1.9%	5.74 [0.25, 130.37]			
Montorsi 2008	25	52	17	48	42.4%	1.69 [0.76, 3.77]	+=-		
Total (95% CI)		287		283	100.0%	1.25 [0.71, 2.19]	•		
Total events	38		31						
Heterogeneity: $\chi^2 = 3$ .	91, df = 5 (	p = 0.5	6); I <sup>2</sup> = 0	%			0.01 0.1 1 10 100		
Test for overall effect:	Z = 0.76 (p	0 = 0.45	5)				Favors HoLEP Favors M-TURP		
				Fig	. 5. (Co	ntinued ).			

with LUTS and their related bother being one of them [79]. Finally, several methodological issues have to be considered when analyzing the literature: (1) Sexual symptom scales are multiple not similar in all studies, and often limited to International Index of Erectile Function (IIEF)-5, (2) sexuality is rarely the main evaluation criterion in benign prostate surgery, studies being focused on efficacy, and (3) a lot of data were generated from nonrandomized studies or case series, providing only limited evidence. Studies on BPO-related procedures do not systematically include patients with baseline sexual dysfunction. For all these reasons, LE 1 evidence on sexual adverse events after BPOrelated procedures is scarce.

Among the 69 independent trials included in the present review, 18 reports included data on sexual function, often using IIEF-5, and rarely Danish Sexual Function [62] score or IIEF-15 [48,52]. A total of 50% of manuscripts do not specify the number of sexually active patients, further complicating the analysis. A few additional reports include raw data about so-called retrograde ejaculation, or erectile dysfunction in assessing complications of the procedures (always secondary outcomes) in a nonstandardized fashion that limits the interpretability of the results. Thus only a rough evaluation could be drawn from the present work, with data not suitable for meta-analysis.

Three studies have generated comprehensive results on HoLEP compared with OP and M-TURP [48,52,53]. Focusing on sexual symptoms as the primary outcome, Briganti et al. showed that M-TURP and HoLEP were associated with a decrease of orgasmic function due to ejaculation dysfunction but no significant impact of the procedures was noted on erection [52]. Approximately 78% of patients in both groups reported loss of ejaculation (ie, no visible sperm when achieving orgasm), with no difference between groups. These results are further supported by the retrograde ejaculation rate after HoLEP mentioned in other RCTs (74% for Ahyai et al.

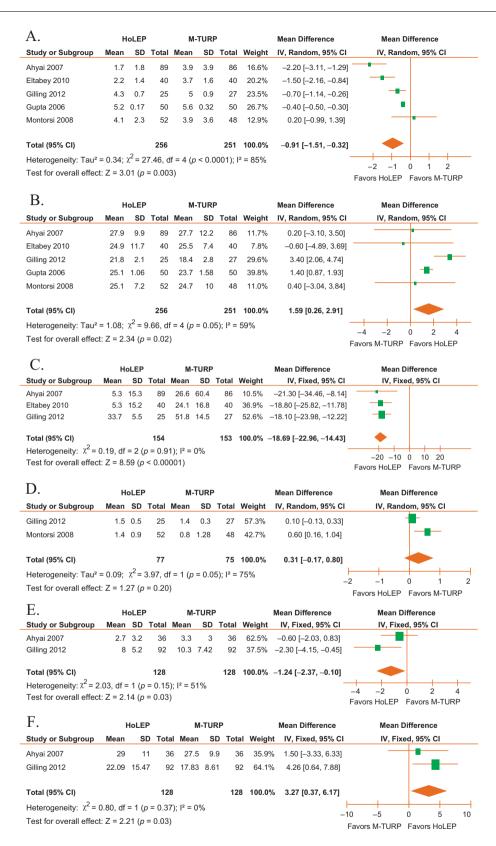
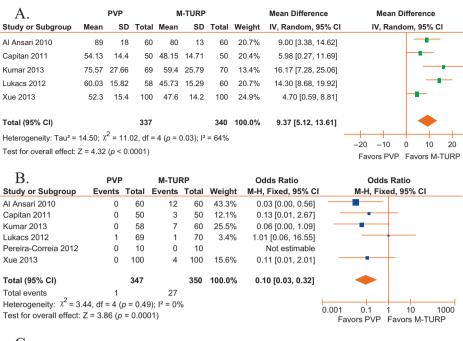
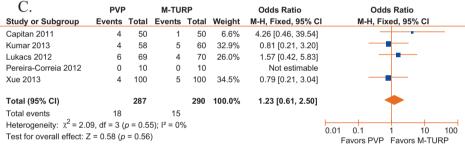
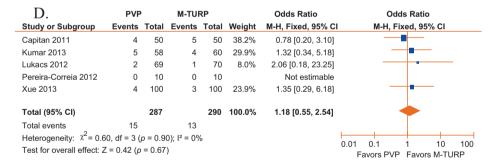


Fig. 6 – Efficacy of holmium laser enucleation of the prostate compared with monopolar transurethral resection of the prostate. (A) International Prostate Symptom Score (IPSS) difference after 1-yr follow-up; (B) maximum flow rate ( $Q_{max}$ ) difference after 1-yr follow-up; (C) postvoid residual difference after 1-yr follow-up; (D) quality of life difference after 1-yr follow-up; (E) IPSS difference after long-term follow-up; (F)  $Q_{max}$  difference after long-term follow-up.

CI = confidence interval; HoLEP = holmium laser enucleation of the prostate; M-TURP = monopolar transurethral resection of the prostate; SD = standard deviation.







Е. <sub>РVP</sub>			М	-TURF	•		Mean Difference	Mean Difference		
Study or Subgroup	Mean	SD	Total	Mean	SD	Total	Weight	IV, Random, 95% CI	IV, Random, 95% CI	
Xue 2013	33.6	1.44	60	64.8	21.6	60	26.3%	-31.20 [-36.68, -25.72]	-	
Pereira-Correia 2012	23	22	50	72	48	50	22.0%	-49.00 [-63.64, -34.36]		
Capitan 2011	24.77	1.25	10	36.56	6.77	10	26.6%	–11.79 [–16.06, –7.52]	+	
Al Ansari 2010	45.6	19.6	100	86.4	40.8	100	25.0%	-40.80 [-49.67, -31.93]		
Total (95% CI)			220			220	100.0%	-32.36 [-48.17, -16.54]	•	
Heterogeneity: Tau <sup>2</sup> =	239.81;	$\chi^2 = 62$	2.71, df	= 3 (p	< 0.00	001); l²	= 95%	-		
Test for overall effect: $Z = 4.01 \ (p < 0.0001)$									-50 -25 0 25 50 Favors PVP Favors M-TURP	

Fig. 7 – Meta-analysis of efficacy and complications in studies comparing photovaporization of the prostate with monopolar transurethral resection of the prostate. (A) Intervention duration; (B) transfusion rate; (C) urinary tract infection; (D) acute urinary retention; (E) catheter duration; (F) length of stay; (G) bladder neck contracture (long term); (H) stricture (long-term rate); (I) reoperation for bladder outlet obstruction relief (long-term rate); (J) International Prostate Symptom Score at 12 mo; (K) maximum flow rate at 12 mo; (L) postvoid residual at 12 mo.

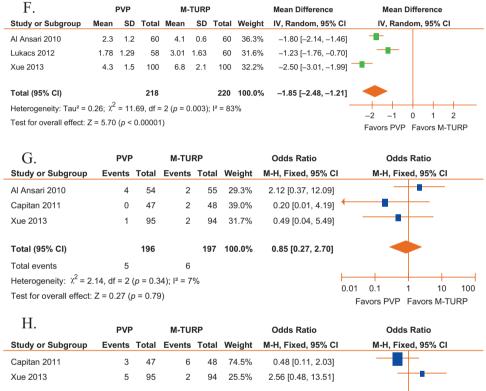
CI = confidence interval; M-TURP = monopolar transurethral resection of the prostate; PVP = photovaporization of the prostate; SD = standard deviation.

[54], 70% for Kuntz et al. [55], and 88% for Elmansy et al. [49]). Overall, loss of ejaculation is surely the main complication of HoLEP, in accordance with the complete removal of the prostatic tissue inherent to the surgical technique.

With regard to PVP, the loss of ejaculation occurred less often than after HoLEP (22% vs 88% [49]), probably because of incompleteness of the procedure. Other studies have shown no difference between M-TURP and PVP based on IIEF-5 evaluation, advocating for an absence of erectile dysfunction following the two procedures [61,63]. These results were in line with those presented by Lukacs et al. based on individual items of the Danish Prostatic Symptom Score sex questionnaire (DAN-PSSsex) [62].

RCTs comparing PVP with M-TURP showed a lower rate of retrograde ejaculation among the PVP groups (30% after PVP vs 60.5% after TURP for Xue et al. [66], and 34.7% after PVP vs 65% after TURP for Capitan et al. [64]). Lukacs et al. pointed out a worsening of the ejaculation subscore of the DAN-PSSsex in 38% of cases compared with 61.5% after TURP [62]. These results are in favor of a favorable profile of PVP concerning sexual outcomes but still have to be confirmed with the 180-W XPS device compared with other standards.

Sexual adverse events after B-TURP seemed comparable with those seen after M-TURP, according to six RCTs that assessed IIEF-5 changes as secondary outcome. The most

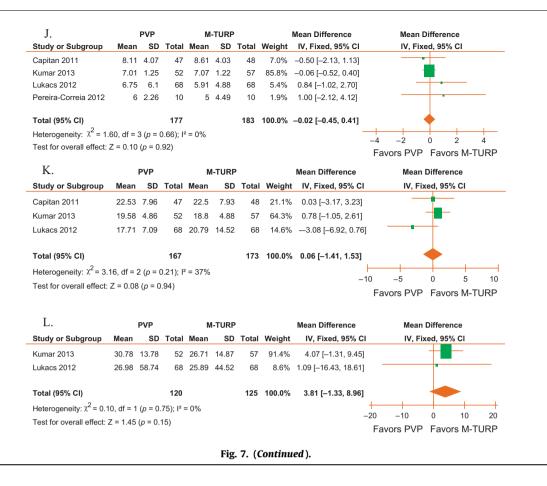


Xue 2013	5	55	2	34	25.570	2.50 [0.40, 15.51]
Total (95% CI)		142		142	100.0%	1.01 [0.37, 2.77]
Total events	8		8			
Heterogeneity: $\chi^2$ = 2.22, df	= 1 (	p = 0.14);	l² = 559	%		
Test for overall effect: Z = 0.0	01 (p	= 0.99)				



I. PVP M-TURP Odds Ratio Odds Ratio Study or Subaroup M-H, Fixed, 95% CI M-H. Fixed, 95% Cl Events Total Events Total Weight Al Ansari 2010 6 31.3% 6.75 [0.78, 58.09] 54 55 1 47 1.02 [0.06, 16.83] Capitan 2011 1 48 34 4% 1 Xue 2013 Δ 95 1 94 34.2% 4.09 [0.45, 37.27] Total (95% CI) 196 197 100.0% 3.87 [1.06, 14.04] Total events 11 3 Heterogeneity:  $\chi^2 = 1.13$ , df = 2 (p = 0.57); l<sup>2</sup> = 0% 0.01 0.1 10 100 Test for overall effect: Z = 2.05 (p = 0.04)Favors PVP Favors M-TURP

Fig. 7. (Continued)



relevant data come from the study conducted by Akman et al., who compared M-TURP with B-TURP (Olympus Surgmaster) in a 12-mo RCT focused on the IIEF-erectile function (EF) score [29]. The authors concluded that IIEF-EF variations were similar in each group, being stable overall. Most of the patients were unchanged, whereas 28.2% and 17%, respectively, improved and worsened their erectile function during follow-up. Furthermore, Mamoulakis et al. recently published a comprehensive evaluation of sexual function by the IIEF-15 in a RCT comparing M-TURP with B-TURP (AUTOCON II 400 ESU and Storz endourologic devices) [80]. Again, because some patients were improved, worsened, or were unchanged on the various sexual domains analyzed, the surgical procedure was not a predictor of any sexual function change during follow-up. All these data favor the noninferiority of B-TURP compared with M-TURP.

PKEP was recently compared with OP [59], B-TURP [58], and M-TURP [57]. As assessed by IIEF-5, no impact on erectile function was noted by the procedure in any trial, up to midterm follow-up, and was not significantly different from the comparator arms. The retrograde ejaculation rate after PKEP was found to be high (64.7% for Rao et al. [59] and 59% for Zhu et al. [58]), consistent with the results found with other enucleation techniques. Data about thulium laser techniques were limited to one study comparing M-TURP with thulium laser resection of the prostate [73], and it found no negative impact on erectile function, with a 55% rate of retrograde ejaculation, not significantly different from TURP. No data about sexual adverse events were available for ELEP and the diode laser.

#### 3.10. Discussion

Based on available studies published in the literature, with M-TURP the reference comparator, B-TURP showed comparable efficacy outcomes in the short term with a lower rate of complications. PVP was also shown to lead to similar short-term efficacy compared with M-TURP in patients with prostate volume <100 ml, with a reduced complication rate and potential advantages in patients at high risk of bleeding. HoLEP has been shown to provide durable efficacy, at least as good as conventional TURP in smaller prostates and similar to OP in larger prostates, with a lower risk of complications. The upcoming challenge is thus to optimize patient stratification, that is, to assess which technique should be preferred based on patient characteristics (prostate size, risk of bleeding, life expectancy, sexual symptoms). Current knowledge could justify the following approach for decision making:

- GreenLight photovaporization of the prostate should be offered for patients with prostate volume <100 ml and is seen as promising in patients at high risk of bleeding or high risk of complications.
- Enucleation (ie, HoLEP, which has the highest LE) should be offered for patients in whom complete enucleation of

the adenoma is required, especially in big prostates > 100 ml.

• Resection using bipolar devices (B-TURP) should be considered as an alternative to M-TURP.

Further patient selection, regarding sexual outcomes, for example, cannot be based on strong evidence and is one of the most important challenges in the future regarding tailored treatment. Another issue is the accessibility and the diffusion of each surgical technique because not all centers have full access and expertise on all the available options.

Although an important number of LE 1 studies have been published to assess efficacy and complications of transurethral ablative procedures for BPO relief, our review highlighted several caveats in the available literature. First, the vast majority of the studies were conducted without specifically testing a scientific hypothesis; they simply compared functional outcomes and complications, often not even specifying a primary outcome criterion for comparison. Learning curve, which is a very important issue for new techniques, could not be taken into account because very few papers display adequate details about the level of training of the surgeons. Prostate size, a key factor for translating results into clinical practice and decision making, is not rigorously displayed in all studies. Several papers concluded with a statement of similar efficacy between two techniques, and very few reported a noninferiority trial, which may be misleading regarding data interpretation [5]. Inclusion criteria, including for critical parameters such as urinary retention at baseline, IPSS, and Q<sub>max</sub> data, patient age, prostate size, and anticoagulation therapies are not systematically reported. Furthermore, because LUTS are a chronic disease, and recurrence/ reoperation is a very important issue in the field, only 21 studies exhibited a follow-up >24 mo (Table 1). Intermediate- and long-term studies often harbored a high rate of dropouts, as already underlined by Ou and Zimmern [81]. These issues, rather basic and methodological, should lead to clear recommendations for future research in the field to minimize study flaws and encourage authors to publish high-quality trials.

Indeed, despite the high number of trials available, some questions remain unsolved:

- As the use of PVP is currently expanding, the functional long-term results of the technique compared with TURP are unknown in the 180W era. No studies compared this technique with B-TURP, or HoLEP, that have also been depicted as reference techniques.
- There is no adequate LE 1 evidence to date addressing the results of current alternatives to TURP in patients with anticoagulant therapy.
- No study has compared promising alternatives (180W PVP, HoLEP, and B-TURP) in the specific population of men with large prostates.
- Sexual outcomes after promising emerging procedures such as PVP are not adequately studied in terms of erection and also ejaculation and sexual satisfaction. Sexual symptoms are exceptionally the main outcome

criterion of published studies, and they are not systematically evaluated despite their recognized importance in LUTS management [78].

- Long-term retreatment rates are poorly documented.
- Cost effectiveness of those competing techniques globally but also given local and national conditions of cost and reimbursement remains to be assessed.

All this information, based on strong and reliable studies, would clarify treatment decision making as well as medicoeconomic issues.

### 4. Conclusions

The literature contains numerous LE 1 trials assessing efficacy and complications of transurethral procedures for BPO relief. However, the quality of the studies is rather low. Long-term assessment is lacking, evaluation of sexual adverse events is not sufficient, and no data allow the choice of a particular technique based on patient characteristics.

As TURP is still seen as the reference treatment, bipolar TURP has shown favorable outcomes with lower short-term complications. PVP shows results comparable with M-TURP with potential advantages regarding short-term perioperative complications, but supplemental evidence is needed to compare the PVP 180W XPS device and modern competitors (including B-TURP and HoLEP). HoLEP is the standard enucleation technique, with satisfactory midterm results and a low complication rate. Supplementary evidence is needed to establish the potential advantages of the PVP 180WXPS device against modern competitors including B-TURP and HoLEP. The other numerous alternative emerging surgical options require further evaluation.

*Author contributions:* Jean-Nicolas Cornu had full access to all the data in the study and takes responsibility for the integrity of the data and the accuracy of the data analysis.

Study concept and design: Cornu, Ahyai, Bachmann, de la Rosette, Gilling, Gratzke, McVary, Novara, Woo, Madersbacher

Acquisition of data: Cornu, Novara, Madersbacher.

Analysis and interpretation of data: Cornu, Ahyai, Bachmann, de la Rosette, Gilling, Gratzke, McVary, Novara, Woo, Madersbacher.

Drafting of the manuscript: Cornu.

*Critical revision of the manuscript for important intellectual content:* Ahyai, Bachmann, de la Rosette, Gilling, Gratzke, McVary, Novara, Woo, Madersbacher.

Statistical analysis: Cornu, Novara, Madersbacher.

Obtaining funding: None.

Administrative, technical, or material support: None.

Supervision: Madersbacher.

Other (specify): None.

**Financial disclosures:** Jean-Nicolas Cornu certifies that all conflicts of interest, including specific financial interests and relationships and affiliations relevant to the subject matter or materials discussed in the manuscript (eg, employment/affiliation, grants or funding, consultancies, honoraria, stock ownership or options, expert testimony, royalties, or patents filed, received, or pending), are the following: Jean-Nicolas Cornu has served on advisory boards for Biocompatibles UK and Takeda, and he has received consultancies/honorarium or travel grants from

Bard, AMS, Astellas, EDAP-TMS, Coloplast, Pfizer, and Bouchara-Recordati. Sascha Ahyai receives consultancies/honorarium from Lumenis and research grants from GSK. Alexander Bachmann is an advisor/ speaker and principal investigator for AMS. Jean de la Rosette conducts workshops and symposia for Storz and Olympus. Peter Gilling is an investigator for Starmedtec and Procept Biorobotics. Christian Gratzke has received honoraria/served on advisory boards/acted an a consultant for AMS, Astellas, Bayer, GSK, Lilly, MSD, Neotract, Pfizer, Recordati, Rottapharm Madaus, and Steba. Kevin McVary is a consultant/advisor, conducts scientific study/trials, receives honorarium, and is a principal investigator for Allergan and Lilly/ICOS; consultant/advisor, conducts scientific studies/trials, and receives honorarium from NxThera; consultant/advisor and receives honoraria from Watson Pharmaceuticals; consultant/advisor and principal investigator for Neotract and principal investigator for NIDDK; and a meeting participant/lecturer for GSK. Giacomo Novara is an advisory board member or speaker for Astellas, GlaxoSmithKline, Lilly, Menarini, Nycomed, Pfizer, Pierre Fabre, and Recordati. Henry Woo has no conflicts of interest to disclose. Stephan Madersbacher receives consultancies/honorarium from AMS, Astellas, Pfizer, GSK, and Lilly.

Funding/Support and role of the sponsor: None.

### Appendix A. Supplementary data

Supplementary data associated with this article can be found, in the online version, at http://dx.doi.org/10.1016/j.eururo.2014.06.017.

### References

- Oelke M, Bachmann A, Descazeaud A, et al. EAU guidelines on the treatment and follow-up of non-neurogenic male lower urinary tract symptoms including benign prostatic obstruction. Eur Urol 2013;64:118–40.
- [2] Ahyai SA, Gilling P, Kaplan SA, et al. Meta-analysis of functional outcomes and complications following transurethral procedures for lower urinary tract symptoms resulting from benign prostatic enlargement. Eur Urol 2010;58:384–97.
- [3] Thangasamy IA, Chalasani V, Bachmann A, Wood HH. Photoselective vaporisation of the prostate using 80-W and 120-W laser versus transurethral resection of the prostate for benign prostatic hyperplasia: a systematic review with meta-analysis from 2002 to 2012. Eur Urol 2012;62:315–23.
- [4] Lourenco T, Pickard R, Vale L, et al. Alternative approaches to endoscopic ablation for benign enlargement of the prostate: systematic review of randomised controlled trials. BMJ 2008;337:a449.
- [5] Biester K, Skipka G, Jahn R, Buchberger B, Rohde V, Lange S. Systematic review of surgical treatments for benign prostatic hyperplasia and presentation of an approach to investigate therapeutic equivalence (non-inferiority). BJU Int 2012;109:722–30.
- [6] Mamoulakis C, Ubbink DT, de la Rosette JJ. Bipolar versus monopolar transurethral resection of the prostate: a systematic review and meta-analysis of randomized controlled trials. Eur Urol 2009;56: 798–809.
- [7] Jadad AR, Moore RA, Carroll D, et al. Assessing the quality of reports of randomized clinical trials: is blinding necessary? Control Clin Trials 1996;17:1–12.
- [8] Geavlete B, Stanescu F, Iacoboaie C, Geavlete P. Bipolar plasma enucleation of the prostate vs open prostatectomy in large benign prostatic hyperplasia cases—a medium term, prospective, randomized comparison. BJU Int 2013;111:793–803.

- [9] Méndez-Probst CE, Nott L, Pautler SE, Razvi H. A multicentre singleblind randomized controlled trial comparing bipolar and monopolar transurethral resection of the prostate. J Can Urol Assoc J 2011;5:385–9.
- [10] Singh H, Desai MR, Shrivastav P, Vani K. Bipolar versus monopolar transurethral resection of prostate: randomized controlled study. J Endourol 2005;19:333–8.
- [11] Huang X, Wang L, Wang XH, Shi HB, Zhang XJ, Yu ZY. Bipolar transurethral resection of the prostate causes deeper coagulation depth and less bleeding than monopolar transurethral prostatectomy. Urology 2012;80:1116–20.
- [12] Patankar S, Jamkar A, Dobhada S, Gorde V. PlasmaKinetic Superpulse transurethral resection versus conventional transurethral resection of prostate. J Endourol 2006;20:215–9.
- [13] Kong CH, Ibrahim MF, Zainuddin ZM. A prospective, randomized clinical trial comparing bipolar plasma kinetic resection of the prostate versus conventional monopolar transurethral resection of the prostate in the treatment of benign prostatic hyperplasia. Ann Saudi Med 2009;29:429–32.
- [14] Yang S, Lin WC, Chang HK, et al. Gyrus plasmasect: is it better than monopolar transurethral resection of prostate? Urol Int 2004; 73:258–61.
- [15] Kim JY, Moon KH, Yoon CJ, Park TC. Bipolar transurethral resection of the prostate: a comparative study with monopolar transurethral resection. Korean J Urol 2006;47:493–7.
- [16] Bhansali M, Patankar S, Dobhada S, Khaladkar S. Management of large (>60 g) prostate gland: PlasmaKinetic Superpulse (bipolar) versus conventional (monopolar) transurethral resection of the prostate. J Endourol 2009;23:141–5.
- [17] Seckiner I, Yesilli C, Akduman B, Altan K, Mungan NA. A prospective randomized study for comparing bipolar plasmakinetic resection of the prostate with standard TURP. Urol Int 2006;76:139–43.
- [18] Singhania P, Nandini D, Sarita F, Hemant P, Hemalata I. Transurethral resection of prostate: a comparison of standard monopolar versus bipolar saline resection. Int Braz J Urol 2010;36: 183–9.
- [19] Erturhan S, Erbagci A, Seckiner I, Yagci F, Ustun A. Plasmakinetic resection of the prostate versus standard transurethral resection of the prostate: a prospective randomized trial with 1-year follow-up. Prostate Cancer Prostatic Dis 2007;10:97–100.
- [20] Iori F, Franco G, Leonardo C, et al. Bipolar transurethral resection of prostate: clinical and urodynamic evaluation. Urology 2008;71: 252–5.
- [21] Nuhoglu B, Ayyildiz A, Karaguzel E, Cebeci O, Germiyanoglu C. Plasmakinetic prostate resection in the treatment of benign prostate hyperplasia: results of 1-year follow up. Int J Urol 2006;13: 21–4.
- [22] Yang Z, Wang X, Liu T. Thulium laser enucleation versus plasmakinetic resection of the prostate: a randomized prospective trial with 18-month follow-up. Urology 2013;81:396–400.
- [23] Chen YB, Chen Q, Wang Z, et al. A prospective, randomized clinical trial comparing plasmakinetic resection of the prostate with holmium laser enucleation of the prostate based on a 2-year followup. J Urol 2013;189:217–22.
- [24] Giulianelli R, Albanesi L, Attisani F, et al. Comparative randomized study on the efficaciousness of endoscopic bipolar prostate resection versus monopolar resection technique. 3 year follow-up. Arch Ital Urol Androl 2013;85:86–91.
- [25] Autorino R, Damiano R, Di Lorenzo G, et al. Four-year outcome of a prospective randomised trial comparing bipolar plasmakinetic and monopolar transurethral resection of the prostate. Eur Urol 2009;55:922–31.
- [26] Xie CY, Zhu GB, Wang XH, Liu XB. Five-year follow-up results of a randomized controlled trial comparing bipolar plasmakinetic and

monopolar transurethral resection of the prostate. Yonsei Med J 2012;53:734-41.

- [27] Mamoulakis C, Schulze M, Skolarikos A, et al. Midterm results from an international multicentre randomised controlled trial comparing bipolar with monopolar transurethral resection of the prostate. Eur Urol 2013;63:667–76.
- [28] Fagerstrom T, Nyman CR, Hahn RG. Bipolar transurethral resection of the prostate causes less bleeding than the monopolar technique: a single-centre randomized trial of 202 patients. BJU Int 2010; 105:1560–4.
- [29] Akman T, Binbay M, Tekinarslan E, et al. Effects of bipolar and monopolar transurethral resection of the prostate on urinary and erectile function: a prospective randomized comparative study. BJU Int 2013;111:129–36.
- [30] Ho HSS, Yip SK, Lim KB, Fook S, Foo KT, Cheng CWS. A prospective randomized study comparing monopolar and bipolar transurethral resection of prostate using transurethral resection in saline (TURIS) system. Eur Urol 2007;52:517–24.
- [31] Fagerström T, Nyman CR, Hahn RG. Complications and clinical outcome 18 months after bipolar and monopolar transurethral resection of the prostate. J Endourol 2011;25:1043–9.
- [32] Geavlete B, Georgescu D, Multescu R, Stanescu F, Jecu M, Geavlete P. Bipolar plasma vaporization vs monopolar and bipolar TURP—a prospective, randomized, long-term comparison. Urology 2011;78: 930–5.
- [33] Chen Q, Zhang L, Fan QL, Zhou J, Peng YB, Wang Z. Bipolar transurethral resection in saline vs traditional monopolar resection of the prostate: results of a randomized trial with a 2-year follow-up. BJU Int 2010;106:1339–43.
- [34] Yip SK, Chan NH, Chiu P, Lee KW, Ng CF. A randomized controlled trial comparing the efficacy of hybrid bipolar transurethral vaporization and resection of the prostate with bipolar transurethral resection of the prostate. J Endourol 2011;25:1889–94.
- [35] Zhang SY, Hu H, Zhang XP, et al. Efficacy and safety of bipolar plasma vaporization of the prostate with "button-type" electrode compared with transurethral resection of prostate for benign prostatic hyperplasia. Chin Med J (Engl) 2012;125:3811–4.
- [36] Geavlete B, Multescu R, Dragutescu M, Jecu M, Georgescu D, Geavlete P. Transurethral resection (TUR) in saline plasma vaporization of the prostate vs standard TUR of the prostate: "the better choice" in benign prostatic hyperplasia? BJU Int 2010;106:1695–9.
- [37] Nuhoglu B, Balci MB, Aydin M, et al. The role of bipolar transurethral vaporization in the management of benign prostatic hyperplasia. Urol Int 2011;87:400–4.
- [38] Muslumanoglu AY, Yuruk E, Binbay M, Akman T. Transurethral resection of prostate with plasmakinetic energy: 100 months results of a prospective randomized trial. BJU Int 2012;110:546–9.
- [39] Hon NH, Brathwaite D, Hussain Z, et al. A prospective, randomized trial comparing conventional transurethral prostate resection with PlasmaKinetic vaporization of the prostate: physiological changes, early complications and long-term followup. J Urol 2006;176: 205–9.
- [40] Fung BT, Li SK, Yu CF, Lau BE, Hou SS. Prospective randomized controlled trial comparing plasmakinetic vaporesection and conventional transurethral resection of the prostate. Asian J Surg 2005;28:24–8.
- [41] Dunsmuir WD, McFarlane JP, Tan A, et al. Gyrus bipolar electrovaporization vs transurethral resection of the prostate: a randomized prospective single-blind trial with 1 y follow-up. Prostate Cancer Prostatic Dis 2003;6:182–6.
- [42] Kaya C, Ilktac A, Gokmen E, Ozturk M, Karaman IM. The long-term results of transurethral vaporization of the prostate using plasmakinetic energy. BJU Int 2007;99:845–8.

- [43] Xu A, Zou Y, Li B, et al. A randomized trial comparing diode laser enucleation of the prostate with plasmakinetic enucleation and resection of the prostate for the treatment of benign prostatic hyperplasia. J Endourol 2013;27:1254–60.
- [44] Lusuardi L, Myatt A, Sieberer M, Jeschke S, Zimmermann R, Janetschek G. Safety and efficacy of Eraser laser enucleation of the prostate: preliminary report. J Urol 2011;186:1967–71.
- [45] Salonia A, Suardi N, Naspro R, et al. Holmium laser enucleation versus open prostatectomy for benign prostatic hyperplasia: an inpatient cost analysis. Urology 2006;68:302–6.
- [46] Mavuduru RM, Mandal AK, Singh SK, et al. Comparison of HoLEP and TURP in terms of efficacy in the early postoperative period and perioperative morbidity. Urol Int 2009;82:130–5.
- [47] Fayad AS, Sheikh MG, Zakaria T, Elfottoh HA, Alsergany R. Holmium laser enucleation versus bipolar resection of the prostate: a prospective randomized study. Which to choose? J Endourol 2011;25: 1347–52.
- [48] Montorsi F, Naspro R, Salonia A, et al. Holmium laser enucleation versus transurethral resection of the prostate: results from a 2-center prospective randomized trial in patients with obstructive benign prostatic hyperplasia. J Urol 2008;179:S87–90.
- [49] Elmansy H, Baazeem A, Kotb A, et al. Holmium laser enucleation versus photoselective vaporization for prostatic adenoma greater than 60 MI: preliminary results of a prospective, randomized clinical trial. J Urol 2012;188:216–21.
- [50] Neill MG, Gilling PJ, Kennett KM, et al. Randomized trial comparing holmium laser enucleation of prostate with plasmakinetic enucleation of prostate for treatment of benign prostatic hyperplasia. Urology 2006;68:1020–4.
- [51] Eltabey MA, Sherif H, Hussein AA. Holmium laser enucleation versus transurethral resection of the prostate. Can J Urol 2010;17: 5447–52.
- [52] Briganti A, Naspro R, Gallina A, et al. Impact on sexual function of holmium laser enucleation versus transurethral resection of the prostate: results of a prospective, 2-center, randomized trial. J Urol 2006;175:1817–21.
- [53] Naspro R, Suardi N, Salonia A, et al. Holmium laser enucleation of the prostate versus open prostatectomy for prostates >70 g: 24-month follow-up. Eur Urol 2006;50:563–8.
- [54] Ahyai SA, Lehrich K, Kuntz RM. Holmium laser enucleation versus transurethral resection of the prostate: 3-year follow-up results of a randomized clinical trial. Eur Urol 2007;52:1456–64.
- [55] Kuntz RM, Lehrich K, Ahyai SA. Holmium laser enucleation of the prostate versus open prostatectomy for prostates greater than 100 grams: 5-year follow-up results of a randomised clinical trial. Eur Urol 2008;53:160–8.
- [56] Gilling PJ, Wilson LC, King CJ, Westenberg AM, Frampton CM, Fraundorfer MR. Long-term results of a randomized trial comparing holmium laser enucleation of the prostate and transurethral resection of the prostate: results at 7 years. BJU Int 2012;109:408–11.
- [57] Zhao Z, Zeng G, Zhong W, Mai Z, Zeng S, Tao X. A prospective, randomised trial comparing plasmakinetic enucleation to standard transurethral resection of the prostate for symptomatic benign prostatic hyperplasia: three-year follow-up results. Eur Urol 2010;58:752–8.
- [58] Zhu L, Chen S, Yang S, et al. Electrosurgical enucleation versus bipolar transurethral resection of the prostate for prostates larger than 70 ml: a prospective, randomised trial with 5-year followup. J Urol 2013;189:1427, 31.
- [59] Rao JM, Yang JR, Ren YX, He J, Ding P, Yang JH. Plasmakinetic enucleation of the prostate versus transvesical open prostatectomy for benign prostatic hyperplasia >80 mL: 12-month follow-up results of a randomized clinical trial. Urology 2013;82:176–81.

- [60] Ou R, Deng X, Yang W, Wei X, Chen H, Xie K. Transurethral enucleation and resection of the prostate vs transvesical prostatectomy for prostate volumes >80 mL: a prospective randomized study. BJU Int 2013;112:239–45.
- [61] Kumar A, Vasudeva P, Kumar N, Nanda B, Jha SK, Mohanty N. A prospective randomized comparative study of monopolar and bipolar transurethral resection of the prostate and photoselective vaporization of the prostate in patients who present with benign prostatic obstruction: a single center experience. J Endourol 2013; 27:1245–53.
- [62] Lukacs B, Loeffler J, Bruyère F, et al. Photoselective vaporization of the prostate with GreenLight 120-W laser compared with monopolar transurethral resection of the prostate: a multicenter randomized controlled trial. Eur Urol 2012;61:1165–73.
- [63] Pereira-Correia JA, de Moraes Sousa KD, Santos JB, et al. GreenLight HPS 120-W laser vaporization vs transurethral resection of the prostate (<60 mL): a 2-year randomized double-blind prospective urodynamic investigation. BJU Int 2012;110:1184–9.
- [64] Capitán C, Blázquez C, Martin MD, Hernández V, de la Peña E, Llorente C. GreenLight HPS 120-W laser vaporization versus transurethral resection of the prostate for the treatment of lower urinary tract symptoms due to benign prostatic hyperplasia: a randomized clinical trial with 2-year follow-up. Eur Urol 2011;60:734–9.
- [65] Al-Ansari A, Younes N, Sampige VP, et al. GreenLight HPS 120-W laser vaporization versus transurethral resection of the prostate for treatment of benign prostatic hyperplasia: a randomized clinical trial with midterm follow-up. Eur Urol 2010;58:349–55.
- [66] Xue B, Zang Y, Zhang Y, et al. GreenLight HPS 120-W laser vaporization versus transurethral resection of the prostate for treatment of benign prostatic hyperplasia: a prospective randomized trial. J Xray Sci Technol 2013;21:125–32.
- [67] Horasanli K, Silay MS, Altay B, Tanriverdi O, Sarica K, Miroglu C. Photoselective potassium titanyl phosphate (KTP) laser vaporization versus transurethral resection of the prostate for prostates larger than 70 ml: a short-term prospective randomized trial. Urology 2008;71:247–51.
- [68] Alivizatos G, Skolarikos A, Chalikopoulos D, et al. Transurethral photoselective vaporization versus transvesical open enucleation for prostatic adenomas >80 ml: 12-mo results of a randomized prospective study. Eur Urol 2008;54:427–37.
- [69] Mohanty NK, Vasudeva P, Kumar A, Prakash S, Jain M, Arora RP. Photoselective vaporization of prostate vs. transurethral resection of prostate: a prospective, randomized study with one year followup. Indian J Urol 2012;28:307–12.
- [70] Bouchier-Hayes DM, Van Appledorn S, Bugeja P, Crowe H, Challacombe B, Costello AJ. A randomized trial of photoselective

vaporization of the prostate using the 80-W potassium-titanylphosphate laser vs transurethral prostatectomy, with a 1-year follow-up. BJU Int 2010;105:964–9.

- [71] Zhang F, Shao Q, Herrmann TR, Tian Y, Zhang Y. Thulium laser versus holmium laser transurethral enucleation of the prostate: 18-month follow-up data of a single center. Urology 2012;79: 869–74.
- [72] Peng B, Wang GC, Zheng JH, et al. A comparative study of thulium laser resection of the prostate and bipolar transurethral plasmakinetic prostatectomy for treating benign prostatic hyperplasia. BJU Int 2013;111:633–7.
- [73] Xia S-J, Zhuo J, Sun X-W, Han B-M, Shao Y, Zhang Y-N. Thulium laser versus standard transurethral resection of the prostate: a randomized prospective trial. Eur Urol 2008;53:382–90.
- [74] Yan H, Ou TW, Chen L, et al. Thulium laser vaporesection versus standard transurethral resection of the prostate: a randomized trial with transpulmonary thermodilution hemodynamic monitoring. Int J Urol 2013;20:507–12.
- [75] Gupta N, Sivaramakrishna, Kumar R, Dogra PN, Seth A. Comparison of standard transurethral resection, transurethral vapour resection and holmium laser enucleation of the prostate for managing benign prostatic hyperplasia of >40 g. BJU Int 2006;97:85–9.
- [76] Michielsen DP, Debacker T, De Boe V, et al. Bipolar transurethral resection in saline—an alternative surgical treatment for bladder outlet obstruction? J Urol 2007;178:2035–9, discussion 2039.
- [77] Bachmann A, Tubaro A, Barber N, et al. 180-W XPS GreenLight laser vaporisation versus transurethral resection of the prostate for the treatment of benign prostatic obstruction: 6-month safety and efficacy results of a European multicentre randomised trial—the GOLIATH study. Eur Urol 2014;65:931–42.
- [78] Gacci M, Eardley I, Giuliano F, et al. Critical analysis of the relationship between sexual dysfunctions and lower urinary tract symptoms due to benign prostatic hyperplasia. Eur Urol 2011;60: 809–25.
- [79] Terrasa JB, Cornu JN, Haab F, Cussenot O, Lukacs B. Prospective, multidimensional evaluation of sexual disorders in men after laser photovaporization of the prostate. J Sex Med 2013;10: 1363–71.
- [80] Mamoulakis C, Skolarikos A, Schulze M, et al. Bipolar vs monopolar transurethral resection of the prostate: evaluation of the impact on overall sexual function in an international randomized controlled trial setting. BJU Int 2013;112:109–20.
- [81] Ou R, Zimmern P. Lost to follow-up in high level evidence-based studies related to the surgical management of lower urinary tract symptoms secondary to benign prostatic enlargement: does it matter? Neurourol Urodyn 2011;30:1416–21.